All India Council for Technical Education (AICTE)



APPROVAL PROCESS 2018-19

User Manual for Existing Institutes/University Departments/Constituent Colleges Applying for Extension of AICTE Approval on Web Portal

2018-19

<u>Contents</u>

Sr.no. Particulars Page No. 04. Process Overview for Approval Process 2018-19......7 iii) Change of Co-Ed to Women's Institute......14 i) Applying Change in Organization......16

xi) Change of Course name
16. University name change
17. Faculty Details
i) Faculty Details
ii) Adjunct faculty/Resource Persons from Industry35
iii) Left the Institute (Faculty)36
18. Instructional Area
19. Instructional Area – Common Facilities
20. Administrative Area
21. Amenities Area
22. Other Facilities
23. Laboratory Details
24. Library Facilities
25. Computational Facilities
26. Circulation Area
27. Hostel Facilities
28. OMBUDSMAN Details
29. Anti-Ragging Details
30. e-Journal Subscription Proofs
31. Submitting Application and Payments
Important Validations
Payments
ICCI Payment method50
TPSL Payment Method51
CC Avenue Payment Method52
Reopen Application54
32. Reports

01. Icons for Buttons

Please refer following table to know more about (Meaning) buttons used in portal.

Sr. No.	lcon	Meaning
1	4	Save Record
2	+	New Record
3		Delete Record
4	٩	Search Record
5	•	Collapse
6	0	Expand
7	9 0	Notification by AICTE
8	lacksquare	Navigation to next record in list
9	•	Navigation to previous record in list
10	\odot	Navigation to next set of records in list
11	$\overline{\bigcirc}$	Navigation to first set of records in list
12	R	Navigate to last record
13	R	Navigate to first record

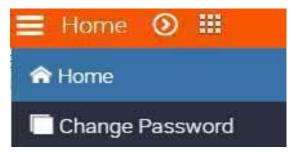
02. Login into AICTE Web Portal

- Navigate to AICTE Website and Click on AICTE Web Portal
- Login with credentials

≣ Hore	The state of the second for the second secon		
Several Cherne			>
	Sign In the two-	How Can We Help?	The one is held Them Apple
	K B Anore	0	****

03. Change Password

- Click on 3 bar icon beside home.
- Click on Change Password



• You will be navigated to My Profile. Change the details and Click on Save.

/ Profile			
Profile Attributes			
 User Pro 	file.		1001- 0
6			
Liter ID +	AICNODBOOL	Job Title	
water iter it			
First Name +	Test	Home Phone #	
and the second se	And Anna Anna Anna Anna Anna Anna Anna A	Home Phone # Work Phone #	

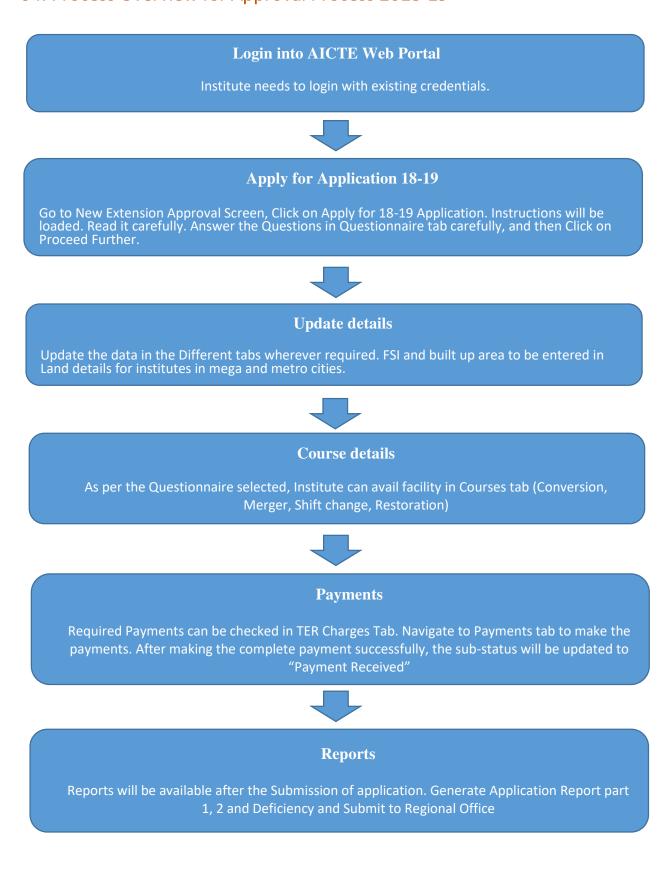
• Click on Change Password Available in the dropdown beside My Profile.

Profile	 User Profile 	10	1* 🔅
ange Password	- Caser - Horito		
	۵.		
	User ID * AICN006827	Job Title	
	First Name \star 🛛 test	Home Phone #	
	Last Name 🖌 test	Work Phone #	
	Gender	Email	

• Enter old and New Password and Click on Save.

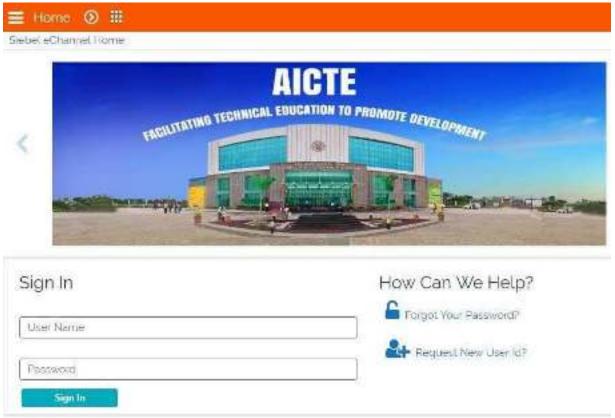
change your password, enter your our	ent password first, and then enter the new password.	
ent Password		
: Pasaword		
ty New Password		
	Stree Cancel	

04. Process Overview for Approval Process 2018-19



05. Creating 'Application' for Existing Institutes/University Department/Constituent College

• Login into AICTE Portal with Credentials

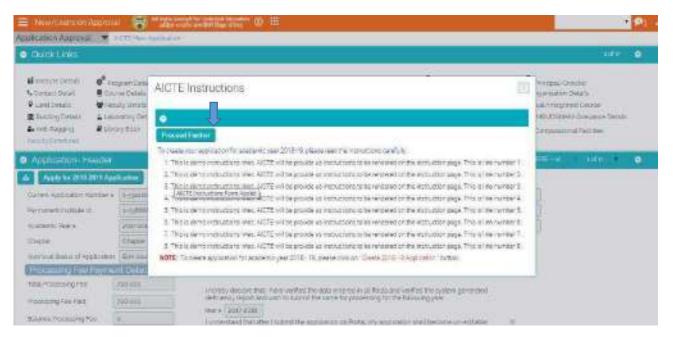


• Click on the 'New/Extension Approval' tab

			E Contart II
#8	Ê	2	曲日
New/Extension Approvel	My Institute Appletion	Institute Accounts	Placement Details
B B		8	8
Student Errollment	New Init)atives/Clt Survey	PMKVV	Sludent Oetails
		~	

• Click on Apply for 2018-2019 Application button, Instructions will be loaded. Read it carefully and then Click on Proceed Further.





- The Current Application Number is automatically generated by the system. Note down the Number for future reference.
- Current Status is set to 'Not Submitted' while the Sub-Status field is blank. Academic year is set to 2018-2019

- Answer the questionnaire (below screen shot) very carefully.
- If an Institute is not falling under any of the category mentioned in the Questionnaire, then select N against all the questions and proceed to enter data in all the active tabs.

Question 1	-	Question 2	
Do you, with to opply for "Only Entersoon of Approximit ECA- for attaining the Select Thes" if you with to apply for Only took with on writhout updates the DATA. Select The" if you with the buildening the DATA select The" if you with the failure the DATA and APPLy to larky all the failure the DATA in Mangament of UKLIPUS Parent Teacher Program stands devine Continuent of UKLIPUS Parent Teacher Theorem States in Mangament Teacher States of Teacher of the States and Foreign States the Mangament of the States of Teacher of Teacher States and Teacher the States of Teacher of Teacher States and Teacher the States of the States of Teacher States the States of Teacher of Teacher of the States the States of Teacher of Teacher the States of Teacher of Teacher of the States to select the States of Teacher of the States Consent the Institute. The specify the States Devine the Teacher Parents, Institute the States of Teacher of the States Devine the Teacher States Teacher of Teacher Teacher of the States Devine the Teacher of the Sta		Whether your Wattlador Cinstering III Antonomous Disturbing Convention at contents by the Arbaiting University? Include Days Every Date Autoromy, Conferred By Dider of Contentions	
Question (Opension 4	
2 Applied For and converting MEA lanced before result pandings	tin [¥]	Whether your traditions with to apply for Convention from Dopyrs to Engine or Vice-resca. ENDINEERING AND TECHNOLOGY OND ¹⁰ Whether your actuation with to paging for Wester of Courses (Brochitzmeng and TECHNOLOGY Ond 9 ¹⁷ Whether your actuator with to paging for Medoration Application (International Courses) Whether your actuators with to paging for Medoration Application (International Course) Whether your actuators with to paging for Medoration Application (International Course) Whether your actuators with to page for the storest Page for the store of the devices of the storest Note the storest for devices of the store and run House the storest for the page for its output New Course of Opplicationsel	2 2 1 2
Institute witing to change Alfillating University		under existing UC Pranhary Program of Vice-Versit	
Doryou wath to apply for University numeric Change 7 If Y Knoby vangeer to University Fuene Change Tax	ti (w)	Second to Fill? Whether you work to apply the conversion from PODM to Hits (WARADEREST, Chu27) Withether you work to approve the approve to PDF PoentO review there to Poet Second withether your instatus have the approve to the PDF PoentO review there to Poet Second withether your instatus apply for Cause Nerre Charge? withether your instatus with to apply for Cause Nerre Charge?	

• Click on Institute details Tab from the Quick links and click on proceed further button as shown in the screenshot below:

Lang Denk Printly Geles Anny Colors Lang Velop Colors Colors	wardin kan Ne Taribin Rifti ya Daf Ni Pulao den Depti	A Litray Technic Dumanos hanne Change Changed States Changed States	A size faithe O (particulation) 9 addre & Linwy Bat Briantole	Colored Correlations A Very (plottly) Colored TDP Co 9, National Colored	G I	E Organization Deve II. E Duel Programmi Courter A Drifty DD ATH Consumery Delution	
And the second second					on the second	Completent Scion	
							- 147 - O
	LIDENDOK.		the states		Notionse	-	
dialerit/dist.	ENALISS		Astronomy Victoriology	Sauron	Margaret .	<u> </u>	
THERE A SUBJECT ADVISED				challen folk (or. allen Torrent Ale des	-	-	
NUMBER OF STREET			1000080	The second	Enterinan feb		Sectories Hade fares
Renand Law				regional or Table			
			Overallie	taopin.			

06. Quick links

Gudelanks						cota O
zi wontuto Desens	📽 Program Details	Administratule Area	🗄 allocamat	Catomate Dencionary	O votructional Avea	A Parcina / Director
Cortaci Defen	😫 Course Oetaits	Arrentes Area	In Library function	Hereit factore	III inst Area-Comm Rec	🚅 Organization Dutatic
9 Lonid Details		Cother Rec Joses	al Linescolty Name Change	Diperatikings Functs	▲ View Upleaciby RC	😫 Duel-Arjageded Source
🛱 fillsting Cetals	Laborwory Details	Technical Staff	Er Financial Details	State in & Librory Stat	# TER Chalger	A DWELDSMAN/Grevwork Detail
Art-Rivering	#1: Bivey Cost)	C Solar Protocolar Databit	L Greekatiere Area	E Peyments	& Httachmenin-Volet/Unagen;	Competitional Rectiles
Deculty Timercost						

- Quick links are created for reference
- Click on the required tab for navigating

07. Institute Details

Prove Advert	I I I I I I I I I I I I I I I I I I I	A REAL PROPERTY AND A REAL	1.0	
Nacia of the Bill (mark)	SHELLSCHERE!	and the second	14	+
WEITER OF GROUP AND A STREET AND A	75-555	400.010961000	120	
TE Report	Valer	#D≮Que	(infage	
atiTe	Concession -	balance for second proceeding		
anala.	Langela -	March (Print) 2 (2017)	100000000000000000000000000000000000000	- 11
Der-Ol-/Mary	SPECCION	Bell.	11177.04	
te.	Linki	Anderson Type A	spanni Ninis	
and the second second second	(jaka)	Wy Merceller Thursday	Y	w.
de al de fini again de la All Talada		Ferrenge Settling attention Sciences	K	
	Bost (Printed)	Automatic revenue		
na biana	Anaurria	Degree of the first theory of the Company's last of the first theory of	1	
en neurost humiter	1	to an entry stage for an entry substance.	÷	+
n han 1914 met men tradisi (mean	1	Antaria de como a reclara de alla		01
WHERE IN A REST OF THE PART OF CONSTRAINT OF A DAMAGE STREET.		Low house has been any other Carrier and the Date of Manuscription for	35.1	11
iera Dila kay teluluktare		Instrume		1
diane of the name:	2	Card Ormonia method		81
a yang bilah se pergeri kapangan dan kabana di	94	Times with the lines.	-	
replie and the organic sets ways to		Print, Talia Fungation	C.	
Contractor Andrews and the states	04		241	

- Name of the Institution/University/Department: Enter full Name of the institute (University/Department name to be entered if application is for University/Dept. Approval)
- Address of the institution University/Department: Enter Address of the institution in the area provided.
- Town/City/Village: Enter Name or Town or City or Village of the institute.
- **State/UT:** Select State/UT from the Dropdown List Values.
- **District**: Select District. The list of Districts displayed is dependent on the State selected. This is a Required Field.
- AICTE Region: It's a system generated value. This Column will populate the Region Name Automatically Once state is selected.
- **Pin**: Enter 6-digit postal code.
- **Approval Year of First Course:** Select year from the options in which First course was Approved for the Institute or going to be Approved.

- Date of First Approval by AICTE letter: Enter the Date of First Approval by AICTE letter. Keep blank for new application.
- Bank Name: Enter institute's Bank Name
- Bank Account Number: Enter Institute's Bank Account Number
- **Prefix**: Enter Prefix of AISHE code
- Numeric Code: Enter Numeric Code of AISHE Code
- AISHE Code: It will be auto populated
- NSP ID: Enter NSP Id
- Bank IFSC Code: Enter Institute's Bank IFSC Code
- PAN: Enter PAN Number
- Institution Type Select carefully from the available dropdown
- Minority Institute: Select Y if the institute/department is linguistic/religious minority
- Type Of minority Institute: "Select from dropdown. It can be edited if Minority Institute is Y
- **Name of the Minority**: Select a Value if 'Type of Minority institute' is religious. This becomes required when type of minority institute is 'Religious'.
- **Minority Name if Linguistic**: Enter Name of Minority if type of minority Institute is 'Linguistic'. This Becomes required when 'Type Of Minority Institute' is 'Linguistic'.
- **STD Code:** Enter STD code. It should not be more than 6 digits.
- Land Phone Number: Enter valid Land Phone Number of the Institute.
- Cell Number: Enter 10-digit valid Institute Cell Number for Correspondence.
- **FAX Number:** Enter FAX Number.
- Primary Email: Enter Valid Email Address of the Institute. Ex: collegename@yahoo.com
- Alternate Email: Enter another domain email address different from the primary email address.
- Website: Enter Institute Website's URL. Ex: www.institutename.com
- Do you wish to change Institute Name? NA for New Application. Select N from dropdown
- Please Enter New Institute Name: NA for New Application.
- Do you wish to change Institute site Address: NA for New Application
- Please Enter New Institute Site Address: NA for New Application
- Distance between Old site and New site (in kms)? NA for New Application
- Web Site Administrator Details: First Name: Enter the First Name Last Name: Enter the Last Name
- Administrator Email: Enter the Administrator Email
- Mobile Number: Enter the Mobile Number
- Land Phone Number: Enter the Land Phone Number

i) Change of Name of Institute

- Navigate to the Institute tab
- For applying for the change of Institute name fill in the below details:
 - > Do you wish to change Institute Name? Select Y from dropdown
 - > Please Enter New Institute Name: Provide the new name for the Institute.

peciation Approval 🐨 ACT line Account					
outlute Defails		1	Findstyne Belwbw Sonisti .		
Name of Institution functionality Department.e.	SHORE SANTHREP,	£94≢	Asht Pielo	3	1
lableco of marturian/Onsensty/Department+	AT GROUN	1	ME-(E Faurerin Eoole	3434.	
ALCER THE PARTY AND	(Linder)		Al Soft Coole	\$2134	_
interventa i	MMUTURE		Kasonik Scholarstyp Purcla II.	1	_
Intella	SITIAN		Dane PSC Code	HH Goscomu	
Intra Caty Village a	0405406	-	92% .	10.423/0310	
-	-41700	-	mittufers/Lene/Dept 7, pare	Unuded - Amate	
(and a war of Millio carlie	1000		Any University Country	R	1
ado of the first approacity ACTC lather	20/8/2000	-	Portoniage Crant Racewood Porn Sovernment?	1	
en Name	BASE OF MANAGE	5.JTR	Warren's Table	1	
		(Prim)	So provide to Charge free Warwers to Co-Ed Hotelant	9	
EN (COURT NUTTOE)	0004942020	-	Dis you. Width to Change how. Co. Estin "Poments institute"	14	
e yos Wahlo dhenge Instatut Nerve'i	<u>C</u>	1	Whether the installer had less than 50% and present for the sact and read and water?		
nether your instate with to early for Nerrie Charge with the public instant			New Yorks for methods after Conversion to Co-442 Warrants institutes	No.	
page Lister New Hotalds Hories	<u></u>	_	Hoursey instance		
kt Narra of the Indiana					_
n yes. Warne storga intests she Address?	(b)	¥	nyear of renderly intervel		_
este Don' New Ottake Bio Address	-		same of the Hindity	hà.	
ERAFLINE NEW ILLESS DW NAMES	-	- 1	Meeting/Names FL regulates		

Click on "Save" button to save the record.

ii) Change of Institute Site/Address

- Navigate to the Institute tab
- For applying for the change of Institute site address fill in the below details:
 - > Do you wish to change Institute site address? Select Y from dropdown
 - > Please Enter Institute site address: Provide the new site address for the Institute.
 - Enter distance between new and old site

E New/Linner Approval	- @ #		1 0	1
Applemation Approval: 💌 AUTE trea accounting				
forward dy McLeger +	DHOCAGN	with data/ dec/Dec/Type a	Uniced Prode	
R0 e	42633	day Universided Counter	Ta:	7
Assessment West of First Conserve	0000	Percentage Swith Retained from Covernment*		
Date of the first approval by ACTE (effer	10/6/10/09		14	
Bore Name	SAVE OF MAHANAN		1	
Sone Account Number	05040472761	Do gou Wilco to Change front Women's to Co-Sol isotope?	W()	
Do jan Wahite cherge iniziate fuerier	La presso de la composición de la composi Composición de la composición de la comp	City on Whith & Charge York Co-Cithe Worver Structure?	14	
Whith an encounter of the state to apply the Name Charge and the public redsolf.		Whether the institute had also that SM envisioned to the last a Consecutive Hereit		
Presse Enter New Institute Marine	n i	New Nexe for instants after Convention to Co-Ed. Norren's institute	NA.	
Out Name of the Institute	8 L	Marcely Wethan	(6)	
De pau White to change institute Site Address/	+	 Type IIP Meanly (satisfies) *) 	1	
Reene Enter Serve Institute Gale Address:	1	have of the Meaning	HA.	
Datasia Debeen Oid ata ang Neu stela Ing P		a second second second		
Weinstein Autorististication Detection	-	Involutes Constant Desta in		
Fezhane:	(ivwast)	Land Phone Numbers	LENSIN:	
Lauf Harrise	Tollorit	Call Number	\$15235125	
Marrise Number	6464666	PAGeneritar.	157414	
LAND Phone foundament	2054203195	Riftery Elvel.e	U	

Click on "Save" button to save the record.

iii) Change of Co-Ed to Women's Institute

- Navigate to the Institute tab
- For applying for the change of Co-Ed to Women's Institute fill in the below details:
 - > Do you wish to change from Co-Ed to Women's Institute? Select Y from dropdown
 - Please enter new Name for Institute after Conversion to Co-Ed/ Women's Institute: Provide the new name for the Institute.

decision Applicated and a section of a section of	sociars.		Water of Scholarship Particip		
MMM-UT #	AAAAAAAAAAAAAAAAAAAAAAAAAAAAAAAAAAAAAAA			Protosta and a second	
007012.0	Southeast.		Barn-FUL Code	New Endoces	k
Taxis (Chy/Whighter	Galopkini	1		inimake.	_
10 A	- 10.002		biologic benchman Tapan I (para)	Monitorial - 17th	
(sparsow) mile of PelotiCoverse				11.	-
Date of the first approval by HCT2 latter	as water		Printing Cost Search Inc. Concernent?	1	1
New Autom	NAME OF NAMES	CH15	the year and the charge Ferri monethic transmission	H	
Barn minimum fragmente	1014-4N70:	1		1	
The group of an interconference on the Annual Second	10	141	- Do upo interno di angle francés dalla di Romana, metalla di Schemen dei della della seguna della	0.11	-
Whether your existing were to apply for the or Charge yet the party relation	-	ing	In the true in which a hard late that the Another which will be proposition where	CHI CHI	
Preside billion from Patrician Fair No.	1		Frankland for history she Service to 36 CE Woman's restau		_
anistra ne Olico essilare	(Formers, inscision		_
For any mini to the property fields for humanity	(A.)	w	Take (Minimum Science), 10	101	_
HIRDER ALCON TORIN, M. LINE ACCORD.	-		Advanta marine d' Gergantes	-	
Downey Detrees Od alours new second and	1.	101		1	

Click on "Save" button to save the record

8. Organization/Trust/Society

• Navigate to Organization tab

E Tens/Estation Approve 🙀 🗖	Angle Course & No. To Course & Language	m III			. 01 2
Abbilloation Approval - 🖤 Alt TE too last	CONTRACTOR CONTRACTOR	ILL & AVOTE Drawlanton Data	12		The second secon
al workub Gecale Contract Details Contract Det	A Agreentative Area A Anerote Area Solar Facilitat Technol Set Chine Photosothe Server Chine Photosothe Server	E essures a Liney fection if converts have there b rearrow between b Oncome Ann	 Calificate Definitions The Galificate Definitions Constraint Function Advert S Linuxy Ball Represent 	Inductorial And Inductorial And Inductorial And Inductorial And Inductorial Inductorial Inductorial Inductorial Inductorial Inductorial Inductorial	Precase/ Director Dire
Application Healter					10.0
Curry Apparent Autom	Current Sens Live Sans	NOT SADAVERS	Nere of the Holdson's Academic Hells	TEST INSTITUTE OF TEST INST	Definition of the later
Drasnuskion 💌					
Organisation Applicant Object which is the firm Applicant Object which is the firm Applicant Object Object	िम्धर्गः	Digetoption Address	[THEY .	* Date	Inte •
Type of the Organization Thurd/Society/Company:	That 4			TWO.	(msid)
Seguend all	(1131		+	+ Last Phone \$70 Co	44
Tegstozon dete	(ap/ap/gate)	Tour / (D)/ / Viage	1111	Land Rivola Murile	Larray 1
	And the second s	CONTRACTOR OF A	161	0.0000000000000000000000000000000000000	325323
Regarinizan Number	(T(#T)	Distan/UT	Vetafina Pramere	440	r (2003) (2003)
Charge in menorial Diseases Martine Sector and application of the second sector of				440	[#19405
Charge in nerve of Departmenting	d / Scoot / Tongary		Verdina Posterr	TAU Number	20 (1124/5 (1124/5))

- Name of the Parent Organization (Trust/Society/Company): Enter full Name of the Organization.
- **Type of the Organization (Trust/Society/Company:** Select a value from the dropdown depending on the Type of your Organization. Values are:
 - 1. Trust: If the organization is a Trust.
 - 2. Society: If the organization is a Society
 - 3. Government: If the organization is a Government owned
 - 4. PPP:
 - 5. University Managed: If the organization is university managed
 - 6. Sector 25 Company:
- Registered with: Enter registration Details.
- **Registration Date:** Enter the date of Registration
- Registration Number: Enter Registration Number.
- Organization Address: Enter Address of the Organization.
- Town/City/Village: Enter Name of Town or City or village of the Organization.
- State/UT: Select State or Union Territory from the Dropdown Values.
- **District:** Select District from the dropdown after selecting the State.
- **PIN:** Enter 6 Digit Pin code.

- Land Phone STD Code: Enter STD Code. It should not be more than 6 digits.
- Land Phone Number: enter Land Phone Number of the Institute which contains 5 to 10 digits.
- **FAX Number:** Enter 5 to 10-digit FAX Number.
- **Organization website:** Enter URL of the Website (ex: www.organization.com)

Click on "Save" button to save the record.

i) Applying Change in Organization

- Navigate to Organization tab
- Select 'Y' to change the organization name.
- Enter New Organization Name, Address and type.

Click on "Save" button to save the record.

pplication Approval T AICTENERA Croanisation		CELLINGER COLOR		1011 0
8				
Applicant Organization to be Entered				
Name of the Revent Organization (Trust/Society/Company)	SHREE SANTKE	RUR Organization Address	A/P-GHOGAON	Destrict
Type of the Organization Thust/Society/Companyl	Truct		SHEVA, INAGARS	PN
Registered with	CHARIEV COMP	4158	DIST: SATARA	Juand Phone STD Cocle
Registration date	17/06/1998	Town/ City / Village	GHOGAGN	Land Phone Number
Registration Number	MAH/4775/SA3	APU State/UT	Maharadhtra	FAX Number
		-		Organization Website
Thereas in name of Diganization(Trust/	V	7		
Da you with to apply for Change in name Organization/Trust/Society/Company//	a, M	×		(Australia)
Erder New Organization Name		Enter New Registration Data		Enter New Registration
Enter New New Organization Address.		Enter New New Organization Type		

ii) Trustee

- Trustee: To add Trustee Details. Click "Add" (Plus) button
- Enter data in all the fields and Click on Save

8	2		4	Crate States - Welcot	a (average)
Character material of Copportation of Column states apply for Charge o reme of Organization final security (Company)					·
Grantesborchists Secary (Stripeny) Enter taw Organization have	10	Enter New Regionalis	i 546 (is/a)/aiir	11 Eyes have hepition	ten hunteer (165)
Error New New Organization Address.	*) ÷	Eidar New Yerk Dige	annin Jita	*	
• Trustee					F101 0
¥1		6 Q	a an v		
TextRame Mode in	Tarihana A	Destposition Detect Herbs	Thurses Since TR	Nickerstern P Erel	PAR Profession
to but but	bat	Secolute Statestic	10 10 10 10 10 10 10 10 10 10 10 10 10 1	Uppliture Mathematics	- Mandendik kid

9. Contact Person/Registrar

• Click on 'Contact Person' Tab. Please provide all correct information for this since Communication (Email/SMS) will take place with this contact.

initiad Person									
Contact Par	the second se								٠
6 Testinut	Telef BARD					· · · · ·	na l	-	
The	Digities	1	Toyri/dtj///Eage	1037	Designation	187	Celificanteer	3146/01170	
PRETAINT	1251		Skiniut	Wridomarchest W	57D Code	4	Alterete Cel/Netwo	1034231231	
Loc Nerry	TET		Okobick	ANDAMANS Y	Land Phone Humber	aran -	GristAddress		
ADDRES	TEST	12	Price Colde	232	Facture	12(12)	Alternate Einal Address	141222.009	

- Title: Select title from the values given
- First Name: Enter First name of the Person to be contacted for all communication
- Last Name: Enter Last name of the Person to be contacted for all communication
- Address: Enter address of the Contact Person
- Town/City/Village: Enter Name of Town/City/Village
- State/UT: Select state/UT from the Dropdown values
- District: Select District from the dropdown
- Postal code: Enter 6 digit pin code
- Designation: Enter Designation of the Contact Person
- STD Code: Enter STD Code. It should not be more than 6 digits
- Land Phone Number: enter Land Phone Number which contains 5 to 10 digits
- FAX Number: Enter 5 to 10 digit FAX Number
- Cell Number: Enter valid 10 digit cell number. All SMS communication will be sent at this mobile Number
- Alternate Cell Number: Enter valid 10 digit Alternate Cell Number
- Email Address: Enter valid 10 digit Email Address ex: Contactperson@yahoo.com
- Alternate Email Address: Enter valid Alternate Email Address ex: Contactail@gmail.com

10. Land Details

- Click the "Land Details" Tab and provide all and related details
- Land Details is not Editable for Existing Institutes.
- Only FSI and built-up area to be added for Mega metro cities

d Delats	BiofC	Write (Ren	6	GaracideLicenti	Galermetti		
tal Anni in Arres		Land People Area s in acres	Q	is the Lenth Action and	and the second se		
and registered with	28	Land Piece Area 2 months	-	Notgaged Purpose	•	1	
Net of Registration	anrierang -	Land There Area Systematic	10 S	Carnitine performenced by	UTER .	i i	
and in rely where	8	Have distanced in fairment land (salities land)	6 V	careful are certificate asked party.	12/11/010	1	
acute from louts	NORTH	Langes, de East-Wests	BAST .	FB		1	
attude Degree	10	Longitude Telgreet	TE .	GeldUp American	4	1	
attude Mentile	24	Longitude Minute	10				
astude second	11	Langtude scoolet	(a)				
anude second	28	Langtude-scoahe	82			11000	

Click on "Save" button to save the record.

11. Land Details per Land Registration

- Click on Add button to create record
- Enter details in all fields and click on save

Life the second Life of the seco
o Lanti Ostala
Chick Hersel

- Sno: Serial Number will set automatically at the time of Submit.
- Land Registration Number: Please Enter "Land Registration Number", this is a required field.
- **Date of registration**: Please enter 'Date of Registration' of Land, this date should not be beyond the Current date.

- Area of Land: Please Enter 'Area of Land' it is a required field.
- Khasra number: Please Enter 'Khasra Number' it is a required field.
- Plot Number/Survey Number: Enter details.
- Land Situated at: Enter details
- Land registered in the name of: Please Enter 'Land Registered in the Name of' it is a required field.
- **Ownership or Government Lease**: Select options from Drop Down for Ownership or Government Lease.
 - 1. Gift Deed: Select this if gift deed
 - 2. Government Land: Select this if Land Belongs to Government Lease.
 - 3. Registered Sale Deed
 - 4. Government Lease

5. Other

- Land use Certificate Issued: Select from Drop Down if 'Land Use Certificate issued'. By default it is set to no.
- Name of Land use Certificate Issuing Authority: Please Enter 'Name of Land Use Certificate Issuing Authority' Name, this becomes required when 'Land use Certificate Issued' is Yes.
- Is this land Mortgaged: select from Drop Down if Land is mortgaged. By default it is set to No.
- Details of Bank if Land is Mortgaged: Please enter 'Details of Bank if Land is Mortgaged', this becomes Required when 'is this land Mortgaged' is Yes.
- Land Required at the Time of First AICTE Approval (In Acres): Please 'Land required at the Time of First AICTE Approval'. The land size should be in Acres Only and it is a required field.

12. Building Details

Garant Application Rombert (1994101	-	Cover+Status	Part Subjection	Fare of the posts inter-	TEST HISTOTE OF	AGM/0408A	519		
Pernanentinuture of		Out-Dietura	()	Academic Verial	21/12216	Orientia Peti	aesort/th	X (
Building Details 🐨									
 Pretifute Building Details 								(1919)	•
4									
Building Galaxy	Available	- Th	i Capitana Gam Ame	rither really			124	-10	
Talas pultitas apartigini Palanest	=1	40	els àrid canadolai area	5900			243	- 0	
Tatal suid up areat5gminesely	121		ether Access and Oktural	on wealt maintained as per	National Building Code	NEO NOWS!	1 X	94°.	
Total Laiset AleadSphy Inchi/chinac-ready	二十二	WP	etrer Twiet Areast maints	kec zo jel National Building	Code (NBC) Monro?		8	¥	
Total Califiet ana-Sains Administrative ready	23	Act	vites # the building other	that courses opproved by A	CTE		(\$1)	10	
Funds Position for Building Const	ractionPt.	n Laite)							
Libert:	建制成								
Centher	12100								
Aurias autocated	22300								
 Building Details 							REF	Aurora.	۰
~		0 🔹 💷	G. B.AshipD	Hats per Durinkey Norman					-
Site. Building Harry	hikingilar	br Sectoral	Dadd up Aren Constructed	Build Up Are Assessed Carpo	f Area Bathacture	Contracted	Carpet Area In	atucies.	•

- Click on 'Building Details' tab
- Provide details for all the fields displayed on the form
- Building status: Select a value from the dropdown. Values are:

1. Available: If the Building Construction is completed

2. Under Construction: If the Building is Under construction

3. Proposal: If proposal for Constructing the Building is given

- Total built up area(sqm) Planned: Enter planned total built up area in Square meters
- Total built up area (sqm) ready: Enter Total Built up area in square meters and is Ready
- Total Carpet area (sqm)-Instructional-ready: Enter Instructional Carpet Area in Square meters
- Total Carpet area(sqm)-Amenities- ready : Enter Amenities Carpet Area in Square meters
- Total Carpet area(sqm)-Administrative- ready : Enter Administrative Area in Square meters
- Activities in the building other than courses approved by AICTE: Enter Activities other than courses Approved by AICTE
- Whether Access and Circulation Area is maintained as per National Building Code (NBC) Norms? Enter Details
- Whether Toilet Area is maintained as per National Building Code (NBC) Norms?:: Enter Details
- Access and Circulation Area (Sqm): Enter Details
- Funds Allocated: Enter the amount of Funds allocated in rupees.
- Loans: Enter the amount of loans
- **Own share:** Enter the amount of own share.

Click on "Save" button to save record.

vistinic Galdrog Detail:			- N	an 🖉 🖉
carry status	Uniter Centry 94	Total Carpet area (Scott-American-Invest-	664	
s juli a new Servicier ser	39	Appendix and Constantion Area (Spril)		
e auto constantinos	-94C -	Whether items and the taken Sensity members of a series to the Daming Links (AUO) haves?	~	
Carpet Analiget materies a staty	2/	Warter Table Health reported to be "karped Building Cole: NRC1 Nerver"	ý.	
A Carpent and Scient Name and Allest Healty	1402	Anticipies in the ball disgusteent that counters approved by eVCTR	5454	
with Disature for Paulitry Courts	raction/Relimitation			
75	240410			
tile of the second s	1046430			
r max				
nde Alexanderi	L			
writes.				
bolanda iter			503	
nto-Asselut For Gring Details		NAME IN CONTRACTOR		
sababaalad Exclosing Datasta V				tidi ta

- **Constructed Carpet Area** Instructional: Enter Constructed Carpet Area in Square meters.
- Approved Carpet Area Administrative: Enter Approved Carpet Area Administrative in Square meters.
- Constructed Carpet Area Administrative: Enter Constructed Carpet Area Administrative in Square meters.
- Approved Carpet Area-Amenities: Enter Approved Carpet Area Amenities in Square meters.
- **Constructed Carpet Area** Amenities: Enter Constructed Carpet Area Amenities in Square meters.
- Total Area Approved: Enter Total area Approved in Square meters.
- Total Area Constructed: Enter Total Area Constructed in Square meters.
- Activities Conducted In the Building: Enter Activities Conducted In the Building.
- Non AICTE Approved Courses run in the Building (If Any): Enter Non AICTE Approved Courses run in the Building (If Any).
- Name of the Building plan Approving Authority: Enter Name of the Building plan Approving Authority. It's a required field.
- Building plan Approval Date: Enter Building plan Approval Date. It's a required field.
- Approval Number: Enter Approval Number.

13. Principal/Director/Vice Chancellor

• Click on "Principal/Director/Vice Chancellor" Tab

orent Application Lauritur » 🛛		-	Contline Patienter	New of the Action	IN A TEXT METHOD OF TECHNOLOGY	-
errarent motik ta bi	- Gatterica		Sab Datus	Reserve and		water in the second
and the second se		-	where a second s	Constraints	Taurent Taurente	salara in the
pal/Director ····································						
rincipal/Timetar-						ante o
 Listensis in the second se						100000 000
tenorali detato						
Longrid Tertuniene	Treat .	1	Cele of Brits	wargh a	TA1 runtur	12923
WIT NEED	001		CHENWARD	10313131	Enok	Seitginkr
attain Rama	taut		CTD codw	=	TAIL	(NOPWICE/DC
And her on A president						
	tatle		Land Prone Humber	algain .		
fathers Name	taite)	Land Phone Humber	algain .		
fathers hama Gaobhran I deith in Notaith Degree	taite (191) (*)	Gard/Phone Humber Matte/ Gregore	(HET)	EntreacDepre	(96
fathers have Geodesmail distant Notorate Degree	NOW) 19		187	Eschetor: Degree Film of Concellation	(Sei
fathers Name decolocited distants	181 141	P	Maciel Degree	187	Solution Address	
fatraris Name Exceptional Antonia rootolite Degree Intel Cualifications Refetti Technicol To Primes	181 141		Maciel Degree	187	Solution Address	
fathers Name Hacobornel Antonin Notorida Degree Ther Qualifications	141 ber Sonn (1/2/202	13	Matter Degree organisation (Technolics #144	183 94	Find d'Operativities	THE .
fatharis Name Guidelanaí Andrain Ioccivith Degree Innei Guidhiatours Ríthte Thraitech To Photos Nas i Fjaine githe Institute	141 ber Sonn (1/2/202	13	Matter Degree organisation (Technolics #144	183 94	Find d'Operativities	THE .

Enter Personal details/Educational/Professional Details:

- Surname/Family name: Enter Surname of Principal/Director.
- First Name: Enter First name of Principal/Director.
- Father's Name: Enter Father's name of Principal/Director.
- Mother's Name: Enter Mother's name of Principal/Director.
- Date of Birth: Enter date of Birth
- Cell Number: Enter valid 10 digits Cell Number. Communication will be done on this.
- **STD code:** Enter valid STD Code not more than 6 digits.
- Land Phone Number: Enter Land phone Number of 5 to 10 digits.
- FAX number: Enter valid 10 digits FAX Number.
- **Email**: Enter Valid Email Address Containing "@" and dot (.) Ex: <u>name@yahoo.com</u>. Communication will be done on this.
- **PAN no.:** Enter PAN Number.
- **Doctorate Degree**: Enter details about Doctorate Degree.
- Master Degree: Enter details about Master's Degree.
- Bachelor's Degree: Enter details about Bachelor's Degree.
- **Other Qualifications**: Enter Details about any other relevant Qualifications.
- International Certification If Any: Enter Details about International certifications if any.
- Field of Specialization: Enter Field of Specialization.
- Enter Profession details: Enter Your Professional Detail.
- **Date of joining the Institute**: Enter Date of joining the Institute as Principal/Director.
- **Appointment Type**: Select a value from the dropdown.

- **Exact Designation**: Select a value from the dropdown.
- Enter Work experience details: Enter Your Work Experience Detail.
- **Teaching Experience (Years):** Enter Teaching experience in Years.
- **Research Experience (Years):** Enter Research experience in Years.
- Industry Experience (Years): Enter Industry experience (total work experience) in Years.
- Enter other details: Enter any other Detail if you acquire.
- **Research Projects Guided UG:** Enter Number of UG Projects Guided.
- Research Projects Guided PG: Enter Number of PG Projects Guided.
- **Research Projects Guided PhD:** Enter Number of PhD Projects Guided.
- Number of Books Published: Enter Number of books Published.
- Papers Published National Level: Enter No. of Papers Published at National Level.
- Papers Published International Level: Enter No. of Papers Published at International Level

14. Programme

- Click on Programme Tab.
- Existing Institutes can view Programmes in Programme tab.

crucio Metacolifico ancidera.	1/10/05/510	Current Status	Not Submitted	Name of the Posts, Son +	7637	1	
Permanent institute its	(i - 11)	Silo Solve	(s) (j)	Academic rearw	2019-0110	O-eval.Detidency/W/Na	
A ISA STRATE	called schang 0	gameter verva	passi byretice	Laid plats	Andreased a	saystes agreedy twelve change	
	<i>n</i> - 10	10		1000	0 17		- and
Programme centers							3-141
1911		3 63 80 6	b. View at Programm	Televis Property			
		the second se	a line of the line	Contraction of the local diversity of the loc	the area - interrup likely	the factories	
Pogano		Many Rolling Pro		100.4		the strength of the second sec	

Note:

- New Programme cannot be added.
- The 'View all Programmes' Button on the Programs Tab, is for viewing all programs added for the institute.

15. Course Details

- In Course details tab two sub tabs are present
 - 1. Courses (Shift 1 & 2)
 - 2. Closed Courses
- Click on Course Details tab
- Click 'Courses (Shift 1 & 2)' Tab
- Enter all details related to the Courses in the fields of the list. Click on "Add Courses" button to add courses
- Institute can add new course by clicking on Add icon. New course/ Increase in intake can be taken as per Approval Process handbook 18-19.

Lanerd Application Müniter v 🖂	484020854) O.	steet Debu: 11st	Submitted	Name of the restolate a	7857			
fetroshert Installe M	50	auted a		Roadernic Scal-s	208-208	Orienti, Dictioner	10/77/98	
de tartante di diventante anti	taxies technology I tage	restrict and spinot	WASHING THE	test person Land Details	Sublid Treas	17500 THE UN	weth ture dury	DANKO
					-			27.
WHITE THE VANDOUTERS								
ourses - Institute-statute								10100
oursen - Institute s(Sh t I		[+[4]=]	Webe Crowe	Veral Corner				1.149
Contraction of the local sectors of		I+[•[]	Webb Course	New of Courses	-	Lored of science	Germania	
1. I I I I I I I I I I I I I I I I I I I						CONTRACTOR OF THE OWNER OF	Committee	
Course Laborat Laborat Laborat	e al la constante de			University Growt By		CONTRACTOR OF THE OWNER OF	Ground tors	
Course a shore the	e al la constante de					CONTRACTOR OF THE OWNER OF	<u>Constant</u>	

- **Programme**: Select the programme from the dropdown. Select the program which is available in Program tab.
- Affiliating Board: Select the Board Name form the dropdown.
- Level of course: Select the Level of the programme from the dropdown. (Only UNDER GRADUATE DIPLOMA, POST DIPLOMA, POST GRADUATE DIPLOMA, POST GRADUATE CERTIFCATE, FELLOWSHIP levels will be available for selection).
- **Department**: Select the department of the course from the dropdown.
- **Name of the course**: Select the name of the course from the dropdown. NOTE: If any course name is not found, user has to call AICTE-HELP DESK. Shift: Select the shift from the dropdown.
- Course Duration (CD): Select duration of the course from the dropdown.
- **Year Started**: Select starting year of the course from the dropdown. For New Applications, Year started has to be 2018.
- Full Time/Part Time: Select whether the course is Full Time or Part Time from the dropdown
- Accreditation Status: Select the accreditation status for the course from the dropdown
- Accreditation From: Enter the Accreditation From for the course
- Accreditation Till: Enter the Accreditation Till Date for the course
- Accreditation Letter Date: Enter the Accreditation Letter Date for the course
- Accreditation Letter Reference Number: Enter the Accreditation Letter Reference Number for the course

- Approved Intake 15-16: Automatic sets to 0 for new applications
- Approved Intake 14-15: Automatic sets to 0 for new applications
- Approved Intake 13-14: Automatic sets to 0 for new applications
- Approved Intake 16-17: Automatic sets to 0 for new applications
- Approved Intake 17-18: Automatic sets to 0 for new applications
- Intake Applied for 18-19: Enter the Applied no. of students for the academic year 18-19
- NRI: Select the NRI status for the course from the dropdown
- **PIO**: Select the PIO status for the course from the dropdown
- **Number of Faculty**: Enter the number of faculty appointed for the previous academic year for that course
- **State/Govt Recommendation**: Select the State Government Recommendation Status for the course from the dropdown.
- **Univ/Board Recommendation**: Select the University Recommendation Status for the course from the dropdown.
- **Course Type**: Select the Course Type from the dropdown.

The 'Validate Course' button on the Course Tab is for checking all the course with the validations as specified by AICTE. Please continue validating the courses till you see the message as "Course validations" done. No errors found."

The 'View all Courses' button on the Courses Tab, is for viewing all courses added for the institute.

Based on answer of question 4 in Questionnaire tab following operations can be performed

- > Conversion
- > Merging
- Restoration
- > Add New Course at Diploma level under existing UG Pharmacy Program or Vice Versa
- Change of Shift from Second to First
- Conversion from PGDM to MBA
- Navigate to Questionnaire tab to view or edit questionnaire.

Cuestion 3	Outstion 4					
Whether your institution is having Yolid 1954) Intended Twee of Course execution by 1964 and Validity on or after us Aprilation Available From and Validity NGA exception and Validity Prilat Screet Social Hesuitgreenings And courses against which valid NB4 Appreciation a present Auto-populated	[No]	Whether your institution with to apply for Conversion from Distance to Depresent Vice-Version ENGINEERING AND TECHNOLODO' CRUTY Whether your institution with to apply for Herpario Coupacy (ENGINEERING AND TECHNOLOGY DIV.)* Whether your institution rule to apply for festioazion* Replication OVCP to the Institution viewe Exit for zour-s8 granted with Purchase Activities to apply on the State and Technology (and the your institution) whether your institution view to apply for festioazion* whether your institution whether your institution whether your institution whether your institution	*	2 2 2 2		
Institute willing to change Atflating University		under easting u.G. Prannacy Program of Vice-rescal < Whether you include with to apply for Orange of Shift him	1	Y		
o you with to opply for University mane Change" 17 Kindly novigate to University Name Change Tabl	N Y	Second to Find? 4. Which a your institute want to apply, for conversion from REDMIN to MBA (Manual SHAP). THEY T	N	14		
and the second se	The second se	 Wrether pruz induce here the expression RC for Point D prior Pharm D Point Sector 	11	+		
		vision of the second multiplication for introduced online Application priced Biometric originations for regular foculty members?	Ň	¥		
		a. Whether your institute work to apply for CounterName Change?	N	14		

i). Conversion of courses

For Conversion of courses from DIPLOMA to UG or vice versa institute has to answer first in Question 4(i).

Ouestion 4		
Whether your institution wish to apply for Conversion from Diploma to Degree or Vice-Versa ('ENGINEERING AND TECHNOLOGY' ONLY)?	[¥	~
i. Whether your institution wish to apply for Merger of Courses ('ENGINEERING AND TECHNOLOGY' ONLY)?	[N]	~
iii. Whether your institution wish to apply for Restoration? (Applicable ONLY to the Institutes where EoA for 2017-18 granted with Punitive Action. No Admission issued Institutes need not have to answer this question.)	[N	~
v. Whether your institution wishes to add New Course at Diploma level	N	-
under existing UG Pharmacy Program or Vice-Versa? Whether your institute wish to apply for Change of Shift from Second to First?	Y	-
vi. Whether your institute wish to apply for conversion from PGDM to MBA ("MANAGEMENT" ONLY??	N	-
vii. Whether your institute have the approval from PCI for Pharm.D or/and Pharm.D (Post Batch)	N.	-
viii.Whether your Institution has introduced online Aadhar linked Biometric attendance for regular faculty members?	N	~

- Based on the answer, convert course button will appear in course detail tab
- After answering of question institute has to click on "Course Details" tab.
- When institute clicks on "Convert Course" one confirmation will be asked. After confirming, courses will get convert to other level.
- Converted to and converted from will be populated.

2-24°E @
a and
111
00
-
610
190
99
1.00
Ext.
100
14
mean @

ii). Merging of courses

For merging of courses of same broad classification, institute has to answer Question 4(ii) first.

Question 4	
 Whether your institution wish to apply for Conversion from Diploma to Degree or Vice-Versa ('ENGINEERING AND TECHNOLOGY' ONLY)? 	N Questionnaire Form Apple
 Whether your institution wish to apply for Merger of Courses ('ENGINEERING AND TECHNOLOGY' ONLY)? Whether your institution wish to apply for Restoration? (Applicable ONLY to the Institutes where EoA for 2017-18 granted with Punitive Action No Admission issued Institutes need not have to answer this question.) Whether your institution wishes to add New Course at Diploma level under existing UG Pharmacy Program or Vice-Versa? Whether your institute wish to apply for Change of Shift from Second to First? Whether your institute wish to apply for conversion from DOM to MPA ('MANACEMENT' ONLY)? 	x x x x x x x x x x x x x x x x

After answering of question, institute has to click on "Course Details" tab.

Following fields will be visible related to merger of courses in course detail tab.

envirolise from 2nd to 1nt	Harper 15ag	Contrast to Margo with	Course Densities	Your Started	Full TessPert Time
			1	atus .	PIL_THE
			4	2009	EUAL THE
1			4	2005	P)X-, 1982
4			4	2000	PAL, THE
			4	000	P16=.194E
				3747	Film, TINE
			4	2000	P10.21945
				10000	F Main TB/S
	bulleness.	0 (

Two fields

- Merger Flag
- Course to Merge with
- Institute has to choose Y against the courses to be merged and the course name with it will be merged.
- A pop up will appear on clicking on Course to merge with, as shown below. Select the course with which you want to merge the selected course.

Course	mig Incolute: state a A 21								30161169
	17		4 +	Velore file	nes Web effCrance				
- Sania	Book Quer Riphie		2049	9.10.00	waise hart Zot to he	Marget Flog	distances they	r x 65	Guess Duration
delstor-		(allain	Merge Pic	a harden			(E)	1	
041	Contractor university into	diam(werderen	a Motoer			100		
divite:	South Lawson of Carsons	10.200							
wie .	condensational training	1	Enerse House	Conten	Cantel	1 Manufact			
ήφ.,	the state of the s	-4	ermanet -	A CONTRACTOR OF					
8() () () () () () () () () ()		14.50		at the				E.	
LETTEL.	Danalast Day and a	-a tat			0000				
	On Damena	14.70			and the second	CHR	Cannel	6	
					0000	10	10 A.		

iii) Restoration of courses

The institute under punitive action can restore their courses by answering the question 4(iii).

Question 4			
 Whether your institution wish to apply for Conversion from Diploma to Degree or Vice-Versa (ENGINEERING AND TECHNOLOGY ONLY)? 	N	~	
 Whether your institution wish to apply for Merger of Courses ('ENGINEERING AND TECHNOLOGY' ONLY)? Whether your institution wish to apply for Restoration? (Applicable ONLY to the Institutes where EoA for 2017-18 granted with Punitive Action. No Admission issued Institutes need not have to answer this question.) Whether your institution wishes to add New Course at Diploma level under existing UG Pharmacy Program or Vice-Versa? Whether your institute wish to apply for Change of Shift from Second to First? Whether your institute wish to apply for conversion from PGDM to MBA ('MANAGEMENT' ONLY)? Whether your institute have the approval from PCI for Pharm D or/and Pharm D (Post Batch) WilWhether your institution has introduced online Aadhar linked Biometric attendance for regular faculty members? 			
ix. Whether your institute wish to apply for Course Name Change?	N	~	

Steps for restoration.

- Institute has to select 'Y' from drop down in field "Do you want to restore Course?" against each course. Institute can restore only that course on which punitive action taken last year.
- If "Y" then institute has to fill "Last AICTE Approved Intake "column.

iv) Add new course at diploma level under UG pharmacy program or vice versa

Institute can add new course at diploma level under UG Pharmacy Program or Vice versa by answering the question 4(iv).

Question 4	
Whether your institution wish to apply for Conversion from Diploma to Degree or Vice-Versa ('ENGINEERING AND TECHNOLOGY ONLY)?	× [2] ×
Whether your institution wish to apply for Merger of Courses ('ENGINEERING AND TECHNOLOGY' ONLY)? Whether your institution wish to apply for Restoration?	N -
(Applicable ONLY to the Institutes where EoA for 2017-18 granted with Punitive Action. No Admission issued Institutes need not have to answer this guestion.)	N -
Whether your institution wishes to add New Course at Diploma level under existing UG Pharmacy Program or Vice-Versa?	(Y Y
Whether your institute wish to apply for Change of Shift from Second to First?	× ×
Whether your institute wish to apply for conversion from PGDM to MBA ('MANAGEMENT' ONLY)?	× ×
Whether your institute have the approval from PCI for Pharm D or/and Pharm D (Post Batch)	N V

After answering of question, institute has to click on "Course Details" tab.

	pplication-Headlin					400 M	•
	unen episiente turnet u erooren soltan it	and the second s		sare d'un rattain a (main machine sare		and the second second second	
	e Oldais 💌						
	an (Shift 1 & 2) 🖤	1997				s area	
-	~		Validas Comme	When with Common in			
106	Cases (Deperty -	The Property of the	Attacting DeleterartDowd	Diversities from	Levelationare	Conversion from FORM on MEA	1
	Allow Rid	ALCONTRACTOR DURING	Constant Constant Street of Street		1071260200		1100
	Company .	INTERACTOR AND AND ADDRESS OF	Contract Column Proved States	1944	Character (Historian)		能
	- microsoft	Intel Ministry Property and	Partnerson Compliance Lington Under R. Hogan	16.04	(negation-pluty)		8050
	Laborati	BACHERRY, ME TECHNILLOW	Address of South Division (19) 111	Mate	Uniter Structure		1224
1		110 mm 10 mm 200	Rectificant Tolanisi Philare (Nepart	12.04	Longanization of		R.M.C
		Home and the state of the second	BUILD States	them-	for ballant		825
	Lawyona .	110H000H0440122H08001	Distance of the second states		UNDERSONALISET.		100
	and the second se				and the second se		

v) Change of Shift from second to First

Institute can change shift from Second to first by answering the question 4(v).

Question 4		
Whether your institution wish to apply for Conversion from Diploma to Degree or Vice-Versa ('ENGINEERING AND TECHNOLOGY' ONLY)?	[N	~
Whether your institution wish to apply for Merger of Courses ('ENGINEERING AND TECHNOLOGY' ONLY)?	N	~
 Whether your institution wish to apply for Restoration? (Applicable ONLY to the Institutes where EoA for 2017-18 granted with Punitive Action. No Admission issued Institutes need not have to answer this guestion.) 	[N	*
v. Whether your institution wishes to add New Course at Diploma level under existing UG Pharmacy Program or Vice-Versa?	Y	~
. Whether your institute wish to apply for Change of Shift from Second to First?	Y	~
ii. Whether your institute wish to apply for conversion from PGDM to MBA ('MANAGEMENT' ONLY)?	Y	~

- After answering of question, institute has to click on "Course Details" tab.
- Institute can select 'Y' or 'N' on the basis of their preference to change Shift. This will be available for only second shift courses.

• 0	nce the flag is select to 'Y'	' the shift will automatically cha	nge to Ist Shift.
-----	-------------------------------	------------------------------------	-------------------

plication Approval	Al-TE New Research	NGA STAF	CONTRACTOR DOCAS	* April 1 Library	SET A VALUE OF STREET			
le Anti-Rogging 🛛 🖉 I. Seculo Disentand	Jivity Brok O Scient	Photosottaic Details	L Croument Aven	.≡Rene/s	% Attachments /v	des/initiatsi Efficar	reputationer Papilita	10
Application Ha	actor					-	inter e	9
QueitAppotorNu	ACHT ISSUETES	C.retStar	Not Submitted	Nove of the institut	Nor . WWW-MEEDUC	ATION SOCIETYS & C	FATIL COLLEG	
Permetent intelligi	1.32581311	348.9957	1	Academic Verry	2/8-205	OversilDetdor	cy/whe	
Courses History	do alSh 1 6 at					1	10107	4
	de uSh 16 al Y		d 🗄 Valence	Courses Ven at Cou	7		analy.	•
			da 📄 Valezau L'Arcelectus	Courses Veen all Cou shift	change Shift In	m žed to led	Course Darsheet	
Separtment	M.		(daradicalke		7	mastu ini		•
September 1	Nome of the Gauss		Care Horizon	an	Change Shift In			
September 1			Care Horizon	sto villen volett	Change Shift In	I V		
Separtment Separtment Gellinsmetting Gellinsmetting				sto villen volett	Change Shift In	I V		
Separtment Colling Harmer Maria Deserver Di Endpancio Exami			1000040000	sto villen volett	Change Shift In	I V	Control Duration	

vii) Conversion from PGDM to MBA

Institute can apply for Conversion from PGDM to MBA by first answering the question 4(vi).

Question 4		
 Whether your institution wish to apply for Conversion from Diploma to Degree or Vice-Versa ('ENGINEERING AND TECHNOLOGY' ONLY)? 	[N	~
ii. Whether your institution wish to apply for Merger of Courses ('ENGINEERING AND TECHNOLOGY' ONLY)?	N	~
Whether your institution wish to apply for Restoration? (Applicable ONLY to the Institutes where EoA for 2017-18 granted with Punitive Action. No Admission issued Institutes need not have to answer this guestion.)	[N	*
iv. Whether your institution wishes to add New Course at Diploma level under existing UG Pharmacy Program or Vice-Versa?	Y	~
v. Whether your institute wish to apply for Change of Shift from Second to First?	Y	~
vi. Whether your institute wish to apply for conversion from PGDM to MBA (MANAGEMENT' ONLY)?	Y	~
vii Whether your institute have the approval from PCI for Pharm D or/and Pharm D (Post Batch)	N	~

- After answering of question, institute has to click on "Course Details" tab.
- Institute can select 'Y' or 'N' for conversion from PGDM to MBA. It is available for Management Programme with Post Graduate Diploma.
- After the value is selected as 'Y' enter the Affiliating University name,
- Verify the name of course

oorse Details 👻 oorsea (Statr 1 & 2) 👻			ncatome visir a [] at		
Courses - Institute-stS	h 1 6 2l				a and a
¥		+ a Vision Creers	• View all Courses		
SIGNATING TOP A	David of Control	CONVERSION FOR THE MEAN	D-DITTING O	Mone of the Divise	mined Electricity
Suite	AND STRAD ATT DOUMA	× 1	WARDON T	PROFILE ALL PROVIDED AND	Yes and the second s
120	POST OF HOUR TE DRUGHLE	N N	HALADEVENT	MOUT GAALANTE DIRESSAAPA MURANGENET OPETILA MURANGENET	
		000	•		
Entrance Exam					1.00%
¥		😨 📧 🛃 Fielde Batter Fau V	bolgeneit Courses Only		
attance court		- 274	contage		

viii) Important Validations

- The 'Validate Course' button on the Course Tab is for checking all the course with the validations as specified by AICTE. Please continue validating the courses till you see the message as "Course validations done. No errors found."
- Please refer Approval Process Handbook 2018-2019 to check eligibility of institute for applying new course or Increase in intake.
- Please refer Approval Process Handbook 2018-2019 to check eligibility of institute for applying NRI/FC/PIO

viii) Vocational Courses

- Navigate to Vocational Courses under Courses main tab
- Click on New Button to create record
- Select program from the dropdown
- Select Level as B.Voc., D.Voc or Skill Diploma
- Select Vocational Course. Course will be displayed according to selected program
- Enter Intake applied for 18-19

ix) Validation for Vocational Courses

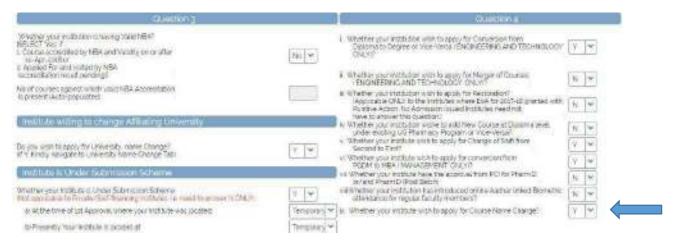
- Intake can be taken in multiples of 25
- A maximum of 100 intake can be applied by an Institute

x) Closed Courses

• Courses closed in previous Academic Year can be seen in Closed Courses tab

xi) Change of Course name

- Navigate to Questionnaire tab
- Select 'Y' to change the Course name.



• After selecting Y all the processing will be done offline. No data is required to be filled online, only the flag has to be selected as Y.

16. University name change

- Navigate to Questionnaire tab
- Select 'Y' to change the University name.

Duetion (Conton (
Whith a your indication in the equival PISAT SELECT Your 7 Control American the White American International Interpretation of Selection (VCI) Account Advintuation and (VCI) According to a solution restance of Selection (VCI) According to a solution (VCI) and (VCI) According to a solution (VCI) and accord	705 [2	 Whether part in Wald in the space of Contract Despise of Vice-Vices / St Contract Despise / St Vice-Vices / S	h w h w h w h w
Instants willing to charge Attacking University	5	 Writter as violate works apply to drarge of 201 hospitation (197) 	R W
Source of the total of a Ministria, renne Champel 9 Y Well yn reade ar Annersy Hama Chambel ach	y y a	 Windowski, Statistick wardersteiner (Die Schulersen Weitwartig) (Statisticker Windowski, Weitwartig) (Waar) Windowski, Statisticker (Waar) (Statisticker Windowski, Statisticker (Statisticker)) (Windowski, Statisticker (Statisticker)) (Berlandersteiner (Statisticker)) Windowski, Statisticker (Statisticker) (Berlandersteiner (Statisticker)) 	

• Navigate to University Name Change

0 Qualitina						166.4
el subuictions. S Genet Const E Lord Deals & Andra Brailt & Andra Brailt & Andra Brailt	Angen (Delet) Const Delet) Source Delets Source Delets Source Delets Source Delets Source Delets Source Delets	A investorier form A Arrentize Res Before Tables P ADM24 2007 2 Jaco Web (2007) 2 Jaco Web (2007)	E too and A Dense Too tares A Dense too tares A no access too tares A Too access too tares	Antoniore Line Second and Line Second and Antoniore Line A first saturation of R1 Constant The Origin Automatics (Second and Antoniore Automatics) (Second and Antoniore	Provide Therein Department Develop Out of the provide Therein Out of the provide Therein Out of the provide Therein Out of the provide Therein	
Fanticiparent						
Andream He	nder.		united and a set			
Contraction He	Hermon (Statistic	Crestano		Materia, der Materia Sam		1993.0
Auctoriane He	ilente - Estado				winazowani tu	2 M M A A A
Contraction of Contraction	Northan (California en (California) Note (M	Crestano				
Andreas an An Constantion Notae constant Angely Martin Cha Chawren & Narr	Northan (California en (California) Note (M	Cigethau Burnes				CONTRACTOR

• Enter Existing University name, New University name, level. Click on "Save" button to save record.

17. Faculty Details

- Click on "Faculty-Institute" Tab.
- There are three sub tabs in faculty details as follows
 - 1. Faculty Details
 - 2. Adjunct faculty/ Resource persons from Industry
 - 3. Left the faculty

al Institute Detacts & Confere Detacts & Long Detacts & Anti-Regging Results Detacts	 Program Detect Corres Detect Sensity Detect Latoretry' Detect Library Bonk 	R Acception Area Consectanties	Litrary Pectowic Litrary Pectowic Litrary Decomposition Process Decom	E Connecto Defectively Product Records Operations Operations Defection D	Contractorial And Contractorial And Contractorial And Contractorial And Atlantication and Atlantication and Atlantication Atlantlantication Atlantication Atlantlantication At	RC A	Philope/Dre Crywneson Dr Crywneson D Coul/Insegute AcMoubilities	etets: 4 Cinaria Galevarria Details
 Application 	Nation						1999	• •
0.061 400000	nnumper+ (52020	250 00000	atus Not Submittee	NUMBER REPORTED	1551			
Peyraeestantinus	en erre	stration Side Extension		Ausdenin; Vesry	2018-0008	CressiCe.	the control y	248
neutry Details					Сансорналон	en.	(1951)	1660 (1 97)
neutry Details		An (Instance) (All Process & (10004(5578))	er er Sok ett herste er fast		a watan ka waka	WU.	(Ø3.)	nia) (†)
acuty Details		Contraction in Sec.	er an Son att two rats of the c			nu naue	(4)	•
acuty Details		1.014(62/9)		we fell to the still himse	juntaria		(@@)))	not 0
acuty Details		1 maiostai Ma	Address Dire :	we feel as the set former	jutas Janay	Hande ^o		Red 0
acuty Details		Fatelove) Mc Ter	AddressDire : AddressDire :	we fields Devel forme	jutas Janay	Histocal Mediziec Date Reconnuc Date		
Incurry Centrolle		1 milesofei Mile Tiest Tiest	Address Line 1 Address Line 2 Rostel Coter	We file.cl (Devel forme (00 (Hits (2000) (TSST	Let re Parinty Feasily	kratutel Interveci Date Reconnu Date Itaniz		
aculty Details Incurry Details Incurry Centrals International		1 milesofei Miss TEIT TEIT Jaco	Address Line 1 Address Line 1 Address Line 2 Postel Coter Chyshingge	We file.cl (Devel forme (00 (Hits (2000) (TSST	Left Tre Patish Pecisty Breast Present ~ Adverse	Hostocki Received Date Reconing Date Reconing Date Reconing Date Reconing Access		

i) Faculty Details

- Click on "New" button to Enter details of the faculty
- Faculty Unique ID: System Generates a Unique id for the facuty
- Left the Institute: Click this check box if the faculty left Institute. NA for new added for faculties
- Faculty Relieved Date: Enter Date when faculty left the institute.NA for new added for faculties
- Title: Select title from the values given
- Surname: Enter Surname of the faculty
- **First Name**: Enter First name of the faculty
- **Middle Name**: Enter Middle name of the faculty
- Gender: Select Gender from the Dropdown
- Father's Name: Enter father's name of the faculty
- Mother's Name: Enter Mother's name of the faculty
- Address Line 1/Address Line 2: Enter Address of faculty
- Postal Code: Enter 6 digit postal Code
- **City/Village**: Enter City/ Village of the faculty
- State: Select State from the options
- **Religion**: Select Religion from the options
- Caste: Select Caste from the options
- Date of Birth: Enter date of birth of the faculty
- PAN: Enter Valid PAN Number
- **STD Code:** Enter Valid STD Code
- Land Line #: Enter Landline Number between 5 to 10 digits
- Mobile Phone #: Enter Valid 10 digit Mobile Phone Number of Faculty
- Email Address: Enter Valid Email Address

- Fax Phone #: Enter 5 to10 digits FAX Number. Enter details related to the profession
- **Exact Designation**: Select appropriate Designation of the faculty from dropdown
- **Appointment Type**: Select a Value from the Dropdown. Values are: 1. Regular, 2. Adhoc, 3. Contract, 4. Visiting
- **Programme**: Select programme to which faculty is teaching from the options.
- Course: Select a course from the options after selecting a program.
- **Appointment FT/PT:** Select Appropriate Option from the Dropdown FT/PT (Full Time/Part Time)
- **Faculty Type:** Select a value from the options to which faculty is teaching (1. UG, 2. PG, 3. Diploma)
- Salary Mode: Select a Value from the Dropdown. (Values are: 1. Cash, 2. Cheque, 3. Credit to Bank Account)
- **Date of Joining**: Enter Date of joining as faculty.
- **Gross Pay per month**: Enter Gross pay per month in Rupees.
- Pay Scale: Select a Value from the Dropdown.
- Is physically handicapped: Check in this if Faculty is physically handicapped.
- **FY/Common Subject Teacher**: Click it if faculty is first year or common subject teacher. This is a Read Only field if courses are selected in the course field.
- **FY/Common Subject**: Enter the common subject
- Aadhaar Card (UID): Enter the valid 12 digit Aadhaar card number.(Required)
- Enrollment Id (EID): Enter valid 28 digit Enrollment Id.

Click on "Save" button to save the record.

Note:

- Existing Faculty Record cannot be deleted
- Click on validate faculty to verify the faculty records
- Please check Approval Handbook to verify what all faculties will be considered for deficiency calculation

ii) Adjunct faculty/Resource Persons from Industry

- Click on "New" button for adding faculty.
- Select Appointment Type :
 - 1. Adjunct
 - 2. Resource Person From Industry
- Enter the data in all fields, Click save and then Validate

Adjunct Faculty/Resource Persons from industry		
 Faculty information 	ADAMAT REDARCT PERCENTANG AND ADDATED	roesett Helborn I
+ / The Sweet As Tamba Tamba Pala	Line of Sector and the case of Values Receip Deck, Surface	
Paciaty Graphe (2)		
AppendenceType	1	
Personiel Defails		
Tag	AddressLine L	Left the intributer
Latitietere	Advantation [Teacity Role and Deep
Past Merrica	ReducCide:	Asputy Rejoring Date
HIDDLE NAME	c/jurystage	privi Adaregi
Gesder"	Say	Altwride Errah Judgress
	Dutect	Author CardUtti

iii) Left the Institute (Faculty)

- Navigate to Left the Institute
- Search for the faculty which has rejoined
- Enter Date of Rejoining and Click on Button Faculty Rejoin
- The faculty will be moved to main faculty tab

18. Instructional Area

- Click on "Instructional Area" to add Instructional Area details. To add a record, click "Add button".
- In this form, please Enter one room information per row
- **Program**: Select a Program from the Dropdown. Program should be present in course tab.
- Level : Select from dropdown. It should be present in course tab.
- **Room Type**: Select a value from the Dropdown depending on the room type.
- Room Id/Name: Enter room number
- Area of Room in Sqm: Enter area of room in Sqm not more than 7 digits in it
- Building Name: Enter Building Name
- Building Number: Enter Building Number
- Readiness of flooring: Select a value from the options either Ready or Not Ready
- Readiness of Wall & Painting: Select a value from the options

-	-	-	-	Contraction of the local division of the loc	-	-	-	-
and a second	GUSSim -	Socal 1, Ale	Hazen Köntlaren.	Area of room in Sect	Eaching Name	Sales	sugara a seral	Readment of Well a
Contraction of the second	BE COMPANY	Charles 1	1004	ben-	Tele 1		Parsty:	magy.
Providence.	新新教会 》""	Game .		345	164	964	Desity.	Ready.
AND ADDRESS	TELEVERY	Chargery /	136	508	7164 :	584	Sectory)	Handry .
A A A A A A A A A A A A A A A A A A A	09,94	Gairgery .	1454	5478	-04	100	Develop-	Reety.
Contraction of the local division of the loc	1928 line	Linesyey	54	34%	994	365	(mail)	metal :
NONSTREE TOHOUTIP	ALC: DOL: NOT	Deerer	Hext.	pgh.	0.04	569	Heath.	Hereit)
SHEERS	WRIGHT.	Second Second	in,are.	07	#	9°E.	(Aug)	New Cr

- Readiness of Electrification & Lighting: Select a value from the options
- Readiness of Furniture/Fixtures: Select a value from the options
- Air Conditioning: Select a value from the options
- Click "save" button to save the record.

19. Instructional Area – Common Facilities

- Click on "Instructional Area Common facilities".
- To add a record Click "Add" button

nutrin premi dicertori en	NEW PLA VEDROM IN	Contentinitation	noti Orlinoiz Septit Rom	ebolei Statuel - California Della Regy - In	di attina kwa kolasa shcilla	•
 Instructional Area - C 	ommon Facilities				6.000	•
Burn type Room Limane	Aver of axian in San	and the set of the set	Beadiness of Well & Parcing	Readiness of Electric advanta Capitala	Account of farmancheurs	Aro
Inclusion Danies Inter	40.	THE THOMAS	the loss ((hear)	TELEVIER	1

- **Room Type**: Select a value from the Dropdown depending on the room type.
- Room Id/Name: Enter room number.
- Area of Room in Sqm: Enter area of room in Sqm not more than 7 digits in it.
- **Readiness of flooring**: Select a value from the options either Ready or Not Ready.
- Readiness of Wall & Painting: Select a value from the options.
- Readiness of Electrification & Lighting: Select a value from the options.
- Readiness of Furniture/Fixtures: Select a value from the options.
- Air Conditioning: Select a value from the options.
- Building Name: Enter Building Name (Required)
- Building Number: Enter Building Number (Required)

20. Administrative Area

- Click on "Administrative Area" and to add a record Click "Add" button In this form
- Please Enter one room information per row

Latert Application Humbler 4	(The state of the	Careit Status	Mit Schridtech	Note of the instruction +	TEST INSTITUTE	OF TECHNOLOG/021	11
ernative tridule to	(<u>.</u>	SH SHOUL		Academic Veal a	2018-201g	Orienal Defosercy/W/N/	
an output in status of	ET # 104 1718	CONSIGNATION DISTANCE	Sefering Report.	OPPRESS TALL	e policience - Di	Ademaintie At	
	Constanting of						
CONTRACTOR OF A DESCRIPTION OF A DESCRIP						N	Ancies 1
dministrative Area							

- **Room Type:** Select a value from the Dropdown depending on the room type.
- Room Id/name: Enter room number containing not more than 6 alpha numeric characters.
- Area of Room in Sqm: Enter area of room in Sqm not more than 7 digits in it.
- Building Name: Enter Building Name (Required)
- **Building Number**: Enter Building Number (Required)

- Readiness of flooring: Select a value from the dropdown either Ready or Not Ready
- Readiness of Wall & Painting: Select a value from the dropdown
- Readiness of Electricity: Select a value from the dropdown.
- **Readiness of Furniture/Fixtures**: Select a value from the dropdown.
- Air Conditioning: Select a value from the dropdown.

Click "save" button to save the record.

21. Amenities Area

- Click on "Amenities Area" and to add a record Click "Add" button In this form
- Please Enter one room information per row

Application-Header							10'10	0
Current Application Number « Permanent Institute Id	1-13:266:701	Current Status Svio Status	Nut Submitted	Name of the institution i Academic Year *	TEST NSTITU 2018-2019	FE OF TECHNOLOGY123 Oversil Deficiency	9/N: (Y	
Institute Details Questioning re-	Port CCA 1718	company/industry cetaria	Deficiency Report	opportavi statur Cala	tate Deficiency	organisation provides a	una 🗴	
-LEASE ENTER J ADOM INFORMATI	ON PER ROW						No Records	0
+ Room Type	Area of room in a	um 💙 Building Name	Building N	ismber Readiness of i	looring Y Rea	diress of Wall & Painting	Readiness of E	Secutionalu

- **Room Type:** Select a value from the Dropdown depending on the room type.
- Room Id/name: Enter room number containing not more than 6 alpha numeric characters.
- Area of Room in Sqm: Enter area of room in Sqm not more than 7 digits in it.
- **Building Name**: Enter Building Name (Required)
- **Building Number**: Enter Building Number (Required)
- Readiness of flooring: Select a value from the dropdown either Ready or Not Ready
- Readiness of Wall & Painting: Select a value from the dropdown
- **Readiness of Electricity:** Select a value from the dropdown.
- **Readiness of Furniture/Fixtures**: Select a value from the dropdown.
- Air Conditioning: Select a value from the dropdown.

Click "save" button to save the record.

22. Other Facilities

- Click on "Other Facilities" to add details about Facilities in the Institute and to add a record Click "Add" button.
- Only One Record is allowed in Other Facilities

Constanting Interesting International Property	NEW YORK AND	
 Other Faculture 		107 😐
+ 4		
Dobails of Other Facilities		
Rotantia: Walcer Sugary	N > Backops Electric Supply	F Baller Vee Ervicommt.
Beatile Supply	N - Deresti itciritroe	b w 45 Weither Approximity Stands Road
incess dura Web Site	(i) - esumerce for Students	N W Datest Insurance for Employees
Notice Reserves	1 September 2 States	New Manaza & Sourceling
Court & Barmang (A76)	him Projecture in Classicitums	+ + Lehity Provinsion
and Gamer	H ~ heightine 1748	N * Nemper Notify
isn trave sameting	h Christian Balance of Contract Stock Reactions - Petran Systems	N# Appartment of Gamera Counter
trializitment Of Committee Par 50/57	N - Finking Compared Softwarter BCC Committee	Establishment of Grieslands Radioctal Committee in the Int August Internet of ONE STAN All by the Unit
Complaince of the Katoria, voudernic Depotition (NAOL of per MHSD Oneofires	Deptay Board within the provided (i) where we can under Weedback Particular Indicating the Predicate Partic of Students and Party Available in the AUTE Web Parts	Properties (Food Safety and Standard &
Resing of Gill Development Clauries Appointed by the Council	The Participality for the National Participality (NATION)	Fig. Relaced on Facility Laboratory (FAEL 48) Reliance Laboratory (Record on Laborator
James of AUCTE Koprovas LOAvane EDA of I blockquery years ottained and investigation of Instal Autor bill data cited as priced in the Wateriae of the installution	$\boxed{[1]}^{\frac{1}{2}} Provide to summ HODCC Constantinuings Company$	The second secon
Applied for Membership of National Digital Liberry	🔍 🛩 Bitanachment of Drame Enimance Redectors Mechanism	Workter the inclusion fact maintenance
Intre Class Rooms available, at least ONE prior, be a Smort Class R	ioon der Deslamment.	

- Answer all questions by selecting Y/N from dropdown
- Scroll right to see all questions
- Click on Save

23. Laboratory Details

- Click on "Laboratory details" to add details about Lab Facilities in the Institute and to add a record
- Click "Add" button.
- **Program**: Select a Program from the Dropdown
- Level: Select from Dropdown
- Department: After Program is Selected Corresponding departments are available here. Select a department.
- **Course**: After Program is Selected Corresponding courses will be available here. Select a Course. The combination of course, program and level should be present in Courses tab
- Yearly Budget-Equipment's: Enter yearly budget Equipment's. Value should not contain more than 10 digits
- Yearly Budget-consumables: Enter yearly budget consumables. Value should not contain more than 10 digits.
- Is it Research lab for PG course? : Click in it if "Yes"
- Name of the Laboratory: Enter Name of the Lab

Interfum Details Content Detail Land Details Biskong Getess And-Regging Febrat, Disasting)	Pogram Datalic Din res Datali Younts Details Locoradory Details Locoradory Details Locoradory Details	A consector A sea A constant A sea Other Pacifies Technical Balf O Solar Photovoluk Detail	E slovne K Lhowy feolfes Ø Vinetoxy feolfes Ø finetoxi Setato Occulatori Anse	 Contrasts Definitions Hondra Partition Contrast Partition Advent & Library Staff Proynemb 	Bitteruntonsi Alek Bitteruntonsi Alek Bitteruntonsi Alek Sitteruntonsi Alek Sitteruntonsi Alek Sitteruntonsi Aleko Isrageti Alekomentsi Aleko Isrageti	Perspectivette Operative Texain Destination Destination Destination Constructed Constructed Construction Destination Destination
Application (leader					1000 C
Curent Application Remining to table	n Auribit + <u>()-galifită</u> + d	ci Covert Satus Sub Satus	Not Submittel	Name of the RED Color & Academic Year #	TEET INSTITUTE OF TROMODUL and data	Grazy Dehlaerup/V/Nr 💿
ndtute Delarfa 🛛 🗤	estainele (HHVEDA)	IT II Comunication (Comunication)	di Difutera Resel - O	method States Color	eletini) Optimie	alamaa jamaa i
Laboratory						feificiali 🛛
hanne an	and the state of t	Land Texts	Selbel - Revenuera Y Ve	erh batast - Caracanathica		à i Maiss Eizigenenn Treastaust bi
11121111	annual contait.	Teach Include		and section - Characterics		Street and a second street of the

- Lab / Major Equipment's: Enter Details about Lab Equipment's
- Investment till Date: Enter Investment on Lab till date. Value should not contain more than 10 digits
- Building Name: Enter Building Name
- Building Number: Enter Building Number

Click "save" button to save the record

24. Library Facilities

- Click on "Library Facilities" to add details about library Facilities in the Institute Click "Add" button
- Only 1 record can be added

Current Application Number #	1 9942581,001	Current Status	NotSubmitted	Name of the institution +	TEST INSTITUTE	OF TECHNOLOGINZS		
Permanent itstbute kt		Sub Sterus		Academic Veera	2015-2010	Overal: Deficiency/V/N	y y	
Un District Gastowate	F1H 7G4 17-18	Company Industry Details	Teleancy Report	Operational Status Calcul	In Deleterary 0	petiality Addition	141	
	i	1.20			1.00			
ibrary Facilities)	le Records	1
		0+/						

$\odot \odot \odot \odot$

- Working Hours from to: Enter working timings of the Library.
- Name of E Journal Subscription available: Enter Name of e Journal Subscription available.
- Current annual budget Rs: Enter Current annual Budget in rupees for Library.
- Total Library area in Sqm: Enter total library area in Square meters
- Library Networking
- Reprographic Facility: Click it if "yes"
- No. of Multimedia PC's: Enter Number of multimedia Pc's available in the library

- **Reading Room seating capacity**: Enter Reading room seating capacity. Value shouldn't be more than 999
- Bar Code or RF Tab Book Handling?: Select a value from the drop down list
- Library Management Software?: Select value from the drop down list

Click "save" button to save the record.

25. Computational Facilities

- Click on "computational Facilities" to Add details about Computational facilities in the Institute
- Click "Add Details" button
- Only 1 record can be added

 Quick Links 						iste 💿
If with the Declars, Contact Detail Contact Detail Contact Detail Contact Details Deding Details Anti-Regging Refuel Details Refuel Details	 Program Datats Source Datats Source Datats Rociety-Datats Laboratory Datats Library Book 	A constitution Area A American Area Const Pacifies Teacher Academic Pacification Discont Protocology Default	B scornt. • Longy Routes • Longy Routes • Transcal Detail • Croustor Anse	Consume Deficiency Motion Faculties Consentational Plants Adverse & Library Staff Playments	Potnictorel Area IIII edi Area Corre Pac Aves Corre Pac Aves (Moodre Ro Ves (Moodre Ro Re Alschwarts Wideo / Inoges	Percapel/Deecto Organization Details Disal/Integrated Course Charlot Statistics Disal/Integrated Course Charlot Statistics Disal/Integrated Details Disality Statistics
 Application - I 	Nador					
Clawins AppRoxide Permanent instaut	e Nuerbor + 1 () 4000000 In Id	Current Status Suito Status	Nor S-termined	Nerris of the modulater + Academic Years	Test institute of teo-hour	peniaj. Deficiency x mil. (V.
without the second	electronic Personal	Company/examples	an Settang Section 10	protects libric Califo	an Instanti Calmanasi	Caroland (1997) - 40 (1997) - 4
· Computation	el Facilitics					Hoterool D
1						
PCs/Lestop exclu	ciones, envirable to stude	tt + {	Internet Danshvis	tt ar Mogs »		
PCs/Lastop and)	altarin Library		Internet Contest	connahi e		
PCi-Latiov is mi	alie - Annualetie Of	k# []	Pressora produced	- in phatesta		
POI/Lastop erail	aute to Recycly Herriberc		Number of ALSA	de Color Riviteits		
Number of Pourt	aphapter the public talk		Number of Lega	r Gysteen software e		
			Number of Lega	LApplication coffsients		

- PCs exclusively available to students: Enter Number of PC's available for Students use
- PCs available in library: Enter number of PCs available in library
- PCs available in Administrative Office: Enter number of PCs available in Administrative Office
- PCs available to Faculty Member: Enter number of PCs available to Faculty members
- Number of PCs in Language lab: Enter number of PCs available in Language lab
- Internet Bandwidth in Mbps: Enter Internet Bandwidth in Mbps
- Internet Contention Ratio: Enter Internet Contention Ration from the Dropdown
- Printers available to students: Enter Number of Printers available for use
- Number of Legal System software: Enter number of Legal System Software
- Number of Legal application software: Enter number of Legal application software Click "save" button to save the record

26. Circulation Area

• Click on "Circulation Area" tab and Click "Add" button to add Circulation area details

		14.45				
Orntari Detali	Rogrem Datata Enuma Datata	A Administration Area	Michael Pacifian	CasalabeDeNdency	Concernational Asso IIII and Alex-Const. Page	Principal/Director Organization Defails
Lang Details	Procesty Detect	A Arrentes Anti-	al sinvesty hore storge.		THE HEAR ODDATED NO	 Billiot or segurated course -
Glassing Botolic	🛓 Laboratory Default	 recretce corr 	 macacosso 	A LEW & LOOK VER	#TER Charges	4 04 DUCOR 454 Gravation Dentes
And Shoping Cathy Color (Cod	Class, Bilk	O'Sslar Photochist Details	L Linux Ave	#Pelowiti	% Abichmente Wideo Amegine	Computeriorial Facilitate
epileation-H	ender.					teter i 🔍
	2011-11-10-00	0253Ac0154	property controls of the		172	
	enumers (1/mp204)			anie of the incolution = 📑		nanonia I
surrer e Appacadori Herroderent, instatute	Homer + Vallouity	Sector.c	11 II A	cademic rear a	olexage 🗍 Olexador	Neroyivite
current exploration Herrichnemt intattate	enumers (1/mp204)	Sector.c		cademic rear a		Densymite
swerd Application Hermanent institute	Homer + Vallouity	Sector.c	11 II A	cademic rear a	olexage 🗍 Olexador	and the second se
swerd Application Hermanent institute	noner publication noner Education	Sector.c	11 II A	cademic rear a	olexage 🗍 Olexador	and the second se
	noner publication noner Education	Sector.c	11 II A	cademic rear a	olexage 🗍 Olexador	unersty name chinge Decambriday
inner application ennarent natute Attreased Core			Lekinel Byrtomo Courset	coencres+ 2	olexage 🗍 Olexador	unersty name chinge Decambriday
inner appointer marent nichte Atseineller Tes Lation Are	normen (rjubisky) id binning (dituente in in		Loose Synchro Conser	coencres+ 2	Silezag Genetice Sincipletani Angenetic	Land Construction

- Area Type: Select a Value from the Drop down. Values are: 1. Corridors, 2. Other Common Area (in Sq. m), 3. Other areas (in Sq. m)
- Average Carpet Area: Enter average carpet area
- Flooring: Select value depending on whether flooring is done or not
- Painting Done: Select ready or Not ready depending on whether painting is done or not
- Sanitary Fittings done: Click in Check box if 'yes'
- **Electrification & Lightning**: Select ready or Not ready depending on whether Electrification & Lightning is done or not
- Furniture: Select ready or Not ready depending on whether Furniture is available or not
- Building Name: Enter Building Name
- Building Number: Enter Building Number Click "save" Button to save the Record

27. Hostel Facilities

• Click on "Hostel Facilities" tab and Click "New" button to Enter details about Hostel Facilities

Application Header							50(2)	۰
Europe Application Number + 1997	1969	Qimmt Skibis	Notacombat	Network the enclusion of	169			
Parssher@initiane.td)	Sep Status	N	Authority Tall y	2015-2044	OveralOctume/Vite		
CONTRACTOR OF TAXABLE PARTY	Non-Personne in	Protocoline and	Contraction of the local division of the	Contract Persons Land Debelin	Automation	Properties University latter	Charge Horse	Serline.
utitoriadals Queritoren Calo	dens Densimp	Inproxim the	and the second of a notice of		A DESCRIPTION OF THE OWNER OWNER OF THE OWNER OWNER OF THE OWNER OWNE OWNER OWNER OWNER	BENERAL SOCIES	The second second	Calddar
DOTATION PERSONNEL DATA	ACHINE AND	(theory) as	a second of the second			Distanti Distante Second		Contraction of
	ana Dartsarej	and and a second second	and a second	edeciteiteit National		Non-control Distriction Second		
	an areas			adetitsisti kinsissa			1-101	
 Hoster Facilities 	HOLE AND		Name of the Solido		big 14, rster_81		1-101	

- Hostel accommodation Boys (1/Room): Enter Number of one bed/room for Boys
- Room Area in sq m_B1: Enter area of one bed/ room
- Name of the Building_B1: Enter the name of the building of one bed/room for Boys
- Building Number_B1: Enter the building number of one bed/room for Boys
- Hostel accommodation Boys (2/Room): Enter Number of two beds/room for Boys
- Room Area in sq m_B2: Enter area of two bed/ room
- Name of the Building_B2: Enter the name of the building of two beds/room for Boys
- Building Number_B2: Enter the building number of two beds/room for Boys
- Hostel accommodation Boys (3/Room): Enter Number of three beds /room for Boys
- Room Area in sq m_B3: Enter area of three bed/ room
- Name of the Building_B3: Enter the name of the building of three beds/room for Boys
- Building Number_B3: Enter the building number of three beds/room for Boys
- Hostel accommodation Boys (4/Room): Enter Number of four beds /room for Boys
- Room Area in sq m_B4: Enter area of four bed/ room
- Name of the Building_B4: Enter the name of the building of four beds/room for Boys
- Building Number_B4: Enter the building number of four beds/room for Boys
- Hostel accommodation Girls (1/Room): Enter Number of one bed/room for girls
- Room Area in sq m_G1: Enter area of single bed/ room
- Name of the Building_G1: Enter the name of the building of one bed/room for girls
- Building Number_G1: Enter the building number of one bed/room for girls
- Hostel accommodation Girls (2/Room): Enter Number of two beds /room for girls
- Room Area in sq m_G2: Enter area of two beds/ room
- Name of the Building_G2: Enter the name of the building of two beds/room for girls
- Building Number_G2: Enter the building number of two beds/room for girls
- Hostel accommodation Girls (3/Room): Enter Number of three beds /room for girls
- Room Area in sq m_G3: Enter area of three beds/ room
- Name of the Building_G3: Enter the name of the building of three beds/room for girls
- **Building Number_G3**: Enter the building number of three beds/room for girls
- Hostel accommodation Girls (4/Room): Enter Number of four beds/room for girls
- Room Area in sq m_G4: Enter area of four beds/ room
- Name of the Building_G4: Enter the name of the building of four beds/room for girls
- Building Number_G4: Enter the building number of four beds/room for girls
- Backup Electric Supply: Click it if "Yes"
- Electric Supply: Click it if "Yes"

Click "Save" button to save the record.

28. OMBUDSMAN Details

- Click on "OMBUDSMAN Details" tab and Click "New" button to Enter OMBUDSMAN Details.
- **Grievance Committee**: It is a non-editable field with default value as "No". The value for this field is set to "Yes" when the user adds a new record in the field Committee Type "Grievance Redressal" in the list Form below.
- **OMBUDSMAN Appointment**: It is a non-editable field with default value as "No". The value for this field is set to "Yes" when the user adds a new record in the field Committee Type "OMBUDSMAN" in the list Form below
- Click on "New" button to add OMBUDSMAN/ Grievance Details.

 Instants Details ContactDetail ContactDetails Cont Details Building Details Anth-Rapping: Pact/dy Distribut 	Program Details Course Details Course Details A Laboratory Details Literry Boos	A Anterioritativa Area A Anterstec Area Octow Ractilles • Technical Saff O Solar Rhistoviciae Details	B cloure; B Liker/Roldes B Universit Name Origin D Prietos Detato Courted Arts	 Casolade Deficiency Status Constants Facilities Constants & Libery Stat Reyments 	methodored Java methodored Java methodored Java were Uppendie TD #TFF Charges % Assochments (Volec-Tragges)	A Principal Director E Organization Director E Data / Inspector Director A ONGUESHAN Groups Director Director Pacifies Inf Computational Pacifies
Application-1	kedet					109
Guerd Application Perminent antibility	nhurdera (P)ungugig ett	2 Current Status Sub Retin		when the right ton + () cateral: Nor +	1	Acaeso/WHV
ntan Dentin 🛛 Ra	Catologie Cat	Noincy Promotor View	Joined to RCh-2 Context	Percer Land Details	Baldeg Difeta Rogerme	DALODARI DER
		tonse Brandarian Ver	Joineds by RCA-67 Contest	Person Land Drively	Baldog Sidela Rogenme	SHEODHISMEN •
	(Details	nonce Brundadan View	University (Contact	Perset institution	Luidea (Udala Requerry	benessering -
OMBLOSMA Service Connider SHEUCSMAN Accord	(Details		Josef (1996)	Ferrer Lentitesti	Luidea (lutata Requerre	benessering -
CMBLOSHW Sector Connect SHEUCHAR Accord	(Details : No dwyst (m) (VGnevance Details (M)					Sense and Annual Sense and
CMBLOSAW Discords Connected Direction Anna Ageor	(Details No dwyst (m) Michaeyance Details					Sendersetteren (

- **Committee Type**: Select value From Dropdown. It's a required field.
 - 1. Grievance Redressal
 - 2. OMBUDSMAN
- Appointment Order Reference Number: Enter Appointment Order Reference No.(Required).
- Date of Appointment: Enter Date of Appointment. It's a required field.
- Name of the Committee Member: Enter Committee Member Name. It's a required field.
- **Profession**: Enter Profession
- Address: Enter Address
- Associated with: Enter the Name of Organization with which committee Member is associated.
- Mobile Number: Enter valid 10 digits Mobile Number. It's a required field.
- E-mail Address: Enter Valid Email Number ex. abc@yahoo.com. It's a required field.
- Fax no.: Enter Valid Fax Number.
- Designation: Enter value not below the rank of District Retired Judge or a Retired Professor
- **Department**: Enter Department Name

29. Anti-Ragging Details

- Click on "Anti-Ragging" in Quick Links to go to Anti-Ragging Details Tab.
- **Constitution of Anti-Ragging Committee:** It is a non-editable field with default value as "No". The value for this field is set to "Yes" when the user adds a new record in the field Committee Type "Anti-Ragging Committee" in the list Form below.
- **Constitution of Anti-Ragging Squad:** It is a non-editable field with default value as "No". The value for this field is set to "Yes" when the user adds a new record in the field Committee Type "Anti-Ragging Squad" in the list Form below.

- Affidavit obtained from all Students: Select Yes/No. By default the field is set as "No".
- Appointment of Counsellors: Select Yes/No. By default the field is set as "No".
- Affidavit obtained from parents of all the students: Select Yes/No. By default the field is set as "No".
- Affidavit obtained from students staying in Hostel: Select Yes/No/New Hostel. By default the field is set as "No".
- Affidavit obtained from parents of students staying in Hostel: Select Yes/No/New Hostel. By default the field is set as "No".

firethurte Dietailte	Program Details		Balazzai	E Caliculato Deficienco	🕲 andractional Area		kar/Director
ContactOntal Land Details	 Course Details Presidy Details 	 Arrenten Anna Otree Pacifies 	 BLBriny Riclides BLInnattity Hama Drange 	Hotel Pacifies	The sea Carry No. 1 Stee Uploted by RO	1.	otéon Detelli Hegraled Course
D.00mp Details	A Lakoretory Details		Arranal Celeta	Acres Library Saf			CO-WV Celevate Develo
with Rapping stuffs Drumbert	# Livey from	O Lear Photo oftan Deterro	Canadam Aco	書Feyrentz	9, Staciments hides.tim	ape Moon	oduliums Parioles
Application H	nater						
Darwell Application	Nurdan & Digularia	Career Sana	Not Later Had	whe of the state.door 4	m)		
Pernetert inthis	l#	Gale Stellin	A	calintcillet+	Die Stag	al Defoancy (V/V)	
A RE Denais Date	TITLES CALLER	beforery largementer www	Iprestring PO 40 Denset	Percen Land Intelli	Building Selection Programs	the anti-ingen	platers (+
alla Geneta (Que	inter interes	informer largerund for the	Lonate by FG HG	Henon Land Intell	Putitry Selection in Angeler	and and instant	ateur 🕴
and and the second		atore) logendar (ne	Contract in POInt 2	Yesen Land Islands	autry state	na anti-ingen	alahan 🕴
vn-Regengt)kónie	-HeggegCorrelts intoles (199	Laminovatalited dimension	Hereit (Levinski)			
MO Records	MARE Regins Conneties Only also adding Art Heatins Journal	-Regging Control and and the	Webset attraction	Manuff Backbornel D	cherth (1)r		
Anto-Bactorio G Constitution of Anto Field Bactoria Anto- Constitution of Anto- Field Bactoria	Addate Regging Converties Cody after adding Ant Regging Separat Cody after adding Ant	-RegingCorrelit Index	Websylt amore Heavylt amore	iten part (1) to to	derft <u>für</u>	Ð	
Arth Bagging Constitution of Arth	Notation Regions Committee Resolutions actions with Regions Shor actions and scolary after actions act scripts for actions annual Students	-Regging Correction and inc.	Mitavi sitana Mitavi sitana Mitavi sitana	iften poets of all the sta attent acceleracity in P	derft <u>für</u>		
MOREGUND	Haddin Hagging Darwrddae Kody afwr adding wd Hagging Leplad Ioday afwr adding Ant arrual Taldetta Wr2000	-Regging Correction and its in Regging Squart data and its in Regging Squart data (1)	Mitavi sitana Mitavi sitana Mitavi sitana	iften poets of all the sta attent acceleracity in P	derft <u>für</u>		
MOREGUND	Haddin Hagging Darwrddae Kody afwr adding wd Hagging Leplad Ioday afwr adding Ant arrual Taldetta Wr2000	-Regging Correction and its in Regging Squart data and its in Regging Squart data (1)	Mitavi sitana Mitavi sitana Mitavi sitana	iften poets of all the sta attent acceleracity in P	derft <u>für</u>		id i
MO-Bacoro C Centralization of Arro Constitution of Arro Constitution of Arrow I will be set automotive Affluent statemed th	Hagging Convertise today after active with Hagging Separat today sher address with without the active set without the A Detection	-Regging Committe January (1999) -Regging Social addition (1999) -Regging Social addition (1999) -Regging Social addition (1999) -Regging Committe January -Regging Committe J	Vitikové strikove v Oslavst strikove v Oslavst strikove v Oslavst strikove	d'han poem a' ei the stu a han susierts te leging in h d'han geens of susierts	derft <u>für</u>		id i

- Click on "New" button to add details about Anti-Ragging.
- Committee type: Select Committee Type. It is a required field.

1. Anti-Ragging Committee

Selection of this value changes the value of field "Constitution of Anti-Ragging Committee": in the form Form as "Yes".

2. Anti-Ragging Squad

- Selection of this field changes the value of field "Constitution of Anti-Ragging Squad": in the form Form as "Yes".
- **Appointment Order Reference Number:** Please enter an Appointment Order Reference number which can be alphanumeric. It is a required field.
- Date of Appointment: Please enter a date less than the current date. It is a required field.
- Name of the Committee Member: Please enter name of the Committee Member. It is a required field.
- **Profession:** Please enter the Profession.
- Address: Please enter the address. It is a required field.
- Associated with: Please enter an appropriate value.
- Mobile Number: Please enter a valid 10-digit mobile number. It is a required field.
- E-mail Address: Please enter a valid e-mail address. It is a required field.
- Fax No.: Please enter a Fax number. Click on "Save" button to save the record.

30. e-Journal Subscription Proofs

- To add eJournal Publishers for specific application user should navigate to New/Extension Approval Screen In the below available tabs select eJournal Subscription Proofs tab
- Click on "New" Button to enter Program name, publisher name and attachment.
- User can able to select list of programs available in Programme tab otherwise it will be pop up with following error message

Automation approximation		Getected Proj EXI-80131	panne is not available i	die Programme Tabiš	EL-	
Converticial Converticial Plant Plant	ne fortain 🔋 A Ar dry Declaria 🖉 Off entrory Declaria 🗣 thy	anne E drie www. nortes Ania er Robbes consol Saff ar Pretovelser Dehiet	a taka di Al Aray Nother Al Johnsky Nother A Prantis Note: L Schaltz Ave	■ tone Parties	UT THE NEX Vision Tax A View Use and the NO CTEF Charges % Plantments Wilkin Prages	A Personal Country Compared Country Country and Country Constitution of Sections Compared Sections
Application Header						10 M (11
Cannot Spptchiller Norther Remarket antibility	1	Careft Gasa 3-8 Select	A	Cathernic Year+	107 08-50m Crend Det	
e diournal Albactment		Some of Little	anande hay top (High) - Charlos de	THE CHICKE	National Supervision	rain •
	Mineral Second		Nerson Post Offree		Ster Or I	
APPLIED HITS MUTCHING DAMAGE		DOAL -	000	0		
near an			UNREST HAT IT HAD S	uschietorn.	L THEREOURED'E LOUR	

31. Submitting Application and Payments

• After filling the details click on submit application and proceed to payment button.

Contract Person Pergeran Datai Dependent Datati Personal Director Trice Chemister Chemister Wei / Genietter Datasi	and the second sec	 Bucking Decision Anto-Angging Preschy, Decision Reference Date Reference Date Antonia Date Antonia Date 	 Litrar Pacifies Litrarity Deals Associate Deals Associate Asso Scientist Asso Distants Asso 	 anticident Anni ant Anni Centre An anti Anni Centre An anti Anni Centre An anti Anni Centre An anticident An 	 Hote Factors Automatic Data Program Batrami Distar Protocola Datas Compositiona Protocol 	
Application-Header						1985.31
Construction for the second se	215/12/256 216/000004 0025056		Connent Desse Sole Option Against inter Optional and Against an Automations Department Adventional Department Against and Theory			
Renets for y			Against Responsed Data Responsed Application Disease Definition (2019)			

After Submitting the status is set to 'Submitted' and sub status is set to Payment required or Payment not applicable

Guick Links						ann 🍳
	Program Data Discree Data Discree Data Discree Data Discree Data Occased Courts Vocatory Cou Occased Courts Occased Courts Occased Courts Occased Courts	ed Course IS USES He Change	 ♀ Land Details ■ Dukking Details ♣ Archi-Ragging ♥ Fach #y Datails ♥ Technas Staff ♥ Admin & Library Staff 	Litrary Book Litrary Rock Library Pactifies Laboratory Details Active Statistics Active Statistics Area Active Statistics Area Concustion Area	Financial Distain Instructional Aces Instructional Aces Instructional Aces Instructional by 60 Concol TER Obseques/Processing Payments	Colonate Definiency Colonate Definiency Anachmeth Wales/Img aviounal Solar Photovolte: Setal Computations: Packites
Application-Header						117 F
Sensor Sensor Income		-		a linear starsage	Apple - Carl Repare to	THEFT STATUE
Current Application Number +		1-3577979	241		Convert Status	Subrement
Permanent Inditute Id		1-1520000	XII.		Sub Statum	Pending for Paymei
Adedemic Tears		2018-2019			Antolication Opered an	0(/01/2023
Chapter		Chapter (Application Submitted on	18/05/2018
Approval Baltus of Application		1			Attend Soutiny Committee On	
Have Copy OF ALCTE Applications	Submittee?				Application Type:	Extension Exposisio
255465-2555					Anorol Respected Date:	0
Remarks, if any					Respensed Application Date	18/1/2010 02:15:54
					Drana) Dafficianty/ty/Nil	201

Important Validations

- All the questions in Other facilities tab should be answered
- Deficiency and TER charges will be calculated on click of submit. Verify both the tabs.
- If any of the questions Questionnaire tab [Q4 (i) to Q4 (vii)] is answered to Y, make sure the same has been applied in courses tab
- If any required field is left blank, the corresponding error will be displayed
- If institute has NBA/CoA Approval the document should be uploaded in the Attachments tab

Payments

• If sub status is Payment Required, then navigate to Payments tab to make necessary payments

3 payment options are available

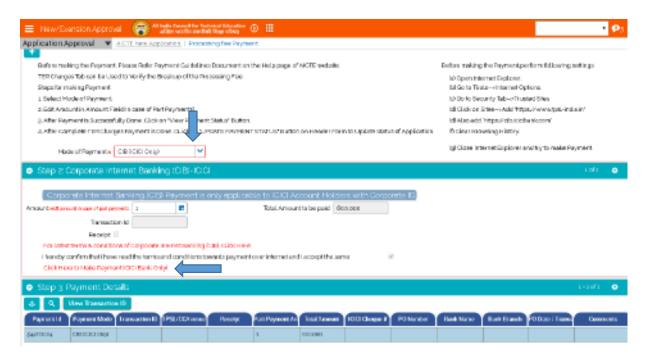
- ICCI (Only Net Banking)
- TPSL (Only Net Banking)
- Cc Avenue (All Payment methods Net Banking, Credit Card, Debit Card, Wallet)

Select Payment option using Dropdown as shown in below screenshot:

🚍 Nerw/Exemsion: Approvel 🛜 🏭 📾 tota General for Technical Bearting 💿 🌐	
Application Approval 🔍 ACCESSex Application Proceeding Fee Pryment	
Step 1: TER Charges Rayment Options	i af i
+	
Refixe ruling the Payment, Please Refer Payment Guidelines Document on the Help page of AICTS we belte.	Refore making the Payment perform following settings
TER Charges Tab can be Used to Verify the Breakup of the Processing Fee.	IA) DINA II MICHAELEKOLONIK.
stopoful making raymont	(b) as to tools>internet systems.
1 Selectivize of Reyment	Ich fao to Recurity Tabo-Trusted 5 tes
2. Edit Amount in Amount Fieldlin case of Part Paymen	I di Cuckion Sites-o Add "https://www.stpsi-induin"
3. After regment is successfully come clibit on relevant ment status relation.	i sli Also addi 'ritipsuroiblioioiba rikoowi
4 After Complete TEE Charges Reyneritis Dane CLL 12. PDATE PW/MENT STATUS? Button as Header Form to Update Status of Application	15 Clear Browning History.
Mode of Peyments CE LCC Only!	Ig] Close Internet Explorer and try to make Represent
08(00.04)	
 Step z Corporate In casewaraway plant 	េជារ
00Minua	
Corporate Internet Banking ICIBI Payment is only applicable to ICICI Account Holders with Corporate ID	
Alfourit lettrament in over of part parvet. 800.000	
Transaction 1d	
Face pt 🗇	
For latest terms 6 conditions of corporate memories high lock. Click Here	
Thereby confirm that These would be terms and conditions towards payment over internet and Laccept the same	
Click Here to Make Rayment/ICC/Bank Only!	
Step 3 Payment Details	1-10/1
a Q View Transation 80	
Payment / Payment Medo Transaction ID (1951/00/water) Rocingt Part Payment An Section and 1000 Geogra P PO Number	Bank Name Bank Branch (20 Bate / Trance) Cons
94471304 (0260010/04) (0260010/04)	

ICCI Payment method

- Select ICCI Payment method from the drop down and click on the link as show below to make the payment.
- Change the Amount if part payment is to be done



Click on Pay Now button

B 0 10216011110777/million0000000	Ŕ	Ť.	
Page New			

• Fill in the details as shown to make the payment



	Virtual Keybeard (ke antoning paraward only)			
Corporate ID:				

they have readined a new set of passwork from the trank, places first login to Consorts totered making through the link www.iddami.com and sharp both your high and transaction passworts bits work to the able to make online parameters bit you have changed both your assessment.

- Click on View Transaction Id in AICTE portal Payments tab after making the payment
- If Sub status is not updated, click on Update Payment Status in Institute Details tab after making complete payment

TPSL Payment Method

- Select Payment method from the drop down and click on the link as show below to make the payment
- Change the Amount if part payment is to be done



Click on Click here to Make Payment

Payment Description				
hannet		1		
Transaction Date		10-03-2010		

• Fill in the details as shown to make the payment

AICTE				Amount : 1,00
	0	<u>.</u>	្ទា	
	Pary Using 🛛 una 📷 📷 Par Konsier cards, allosse or for Digits Dicks	od 34 vs. Koulideer etergenrand Großt sand - Beblit cand	ana na	
	Select Gardt: Gard Option : 🖃	iningt-		
		Cancel		
		MatterCant. ServerCante	paynimo	
	You'r tyraetar 1e googlaed h wyn'n a searc 200 Dy'nole, o'r Millerig defar ywei han ogaet M'achen reann far ar bro goet fae far far far		ecue accord (lener sochrundigt For security	
	Q 2010 Tex/Process Party	Streament K. Pollul' (special boog) i	e alto onned	

- Click on View Transaction Id in AICTE portal Payments tab after making the payment
- If Sub status is not updated, click on Update Payment Status in Institute Details tab after making complete payment

CC Avenue Payment Method

- Select CC Avenue Payment method from the drop down and click on the link as show below to make the payment
- Change the Amount if part payment is to be done

	• 🕫 🔺
Sefare making the Fayment perform following settings:	
Lei Open Internet Replaner. 16: Secto TeoloInternet Options.	
Init do to be suffy this -> Trusted bites	
10 Dickory Situs-ovéri 1 Mpss//www.tpst-india.it/	
i di sina anisi 'Ampuor dia isi dibasi consi'	
H Caar Browning History.	
ighticse internet to given and hyto make Psyment.	
5 af 1	۰
	La Open Internet Explane. 15: Sonio Toola Milernet Options 14: Sonio Toola Milernet Options 14: Obtober Singht Tol Thated Oten 14: Obtober Singht Tolario (Second 14: Sonio Addi Terpare this Scharekow) 14: Caver Drowning History. 14: Store Internet Explorer and Try to mole Physicent.

• Click on Proceed to Payment Button

Payment Description			
Amount : 1 Theoretico : 18-Jan-18 Date			
Proceed for Payment]			

• Fill in the details as shown to make the payment

1-INNEROC	
Payhant internation	ORDER DE TALS
TRACTOR Contractor	Outlaw e: 12864/597 Chipt Amount 1.00
beet Game	
Methodary U Click	Tetel Arment INIS 1.00
Handle Physics of the Amount Frederic	CHECKOUT
West	Checkned high for the printed states only
an.	Owners
	one Parent

- Payment will be completed
- Click on View Transaction Id in AICTE portal Payments tab after making the payment

• If Sub status is not updated, click on Update Payment Status in Institute Details tab after making complete payment

Reopen Application

- After submitting, Reopen Application button will be enabled.
- Institute can click on Reopen Application button to reopen application.
- Reopening is allowed only once
- There should be no payments records created



 After clicking on Reopen Application button Proceed further button will be enabled as shown in the below screenshot:

) Quick Links					
di Institute Details B Guestionnaire Contact Person Registar Detail B Organization Details E Pensipal Directory frice Charcelo A OMBUDSMAM Biervance Details P Other Politikes	and the second second second	 ♀ Land Ceta III ■ Building Cetails ■ Arth-Ragding ■ Faculty Details ■ Faculty Details ■ Faculty Cetails ■ Faculty Cetails ■ Admin & Library Staff 	Libiary Sock Libiary Social Libiary Facilities Libiary Facilities Libiary Detailor Administrative Area Microsoftee Area Microsoftee Area Microsoftee Area	à Friendal Details ■ Instructional Area ■ Inst Area-Comm. Fac ▲ View Upload by RO If Check TER Charged Proces ■ Payments	Calculate Deficiency Histel Facilities R Attachmenta Wides/Imag B elaunal O Solar Photovotaic Details Computational Pacilities
Application-Header					169-1
o Proceed Further	Automation Subsection	TOTA PERMIT PERMIT	n Emilia hing	Address of the sector	on the other that party
Chaster Chaster Charter	1			Durvert Status	NetSubreited
Qurrent Application Number +	4-3507973	0.941		PORISELY PORPHIC	President composition
ter Carlosoft and Carlosoft	1-3507975			Suit Status	Processo

32. Reports

The detailed process of generating the Report is given below:

- In the "New/Extension Approval Screen" and Go to "Institute Details Tab"
- Click on the Grid icon and then click on "Report" icon as shown below.

Quick Links					10 ^f 1• O
Institute Details Ouestionnaire Contact Person/Registar Detail. Organization Details Principal/Director/Vice Chancello OMBUDSMAN\Grevance Details Other Facilities	Program Details Course Details Dual/Integrated Course Courses Vocational Courses University Name Change A Faculty Download	 ♀ Land Details ■ Building Details ▲ Anti-Ragging ➡ Faculty Details ➡ Technical Staff ➡ Admin & Library Staff 	 Library Book Library Facilities Laboratory Details Administrative Area Amenties Area Circulation Area 	 ▲ Financial Details: M Instructional Area M Instructional Area M Inst Area-Comm Fac. ▲ View Upload by RO ₹ Check TER Charges/Processing Feel ➡ Payments 	Calculate Deficiency Hostel Facilities Attachments (Video/Images) Leurnal Solar Photovoltaic Details Computational Facilities
Application- Header					i of se 🕨 🕚

- Click on the drop down to select the report which you want to generate and click on submit.
- The report should be of same academic year as the Application selected in Institute Details

the second s	At take insert to be an internet the second					
Run Report *	Ouestaws					
	Ministrate Debela	REPROPAN Details	€ Lind Delata:	EUbstry Book	& Snancial Details:	20
My Reports Robert	Curtoman .	Course Details	B.AcirgiDetain	Bibrary Paciative	Minetactors: Area	-
	Contact Person/Reports/Date	E fiai/Wagnied Course	A Anti-Tugging	A Laboratory Cetain	Minst Area Diarrow Die	
	20 Organization Detera	Cimed Counes	W facuty Details	Administrative Area	A View Lipican by RD	11 e
	A Proups/Director/vice Diancels	or 🛢 Vocalismai Cournea	#Technical Staff	Arrandiet Aree	€ Check TER Charges Pr	rooming Family 5
	A ONELDERVINGROUNCE Databa	B University Name Orange A Family Developed	a ₩ Acrine & Locary S	WF 🌒 Gecularition Anaz	E Paymenta	0
	C Application Header				et e	•
	Contract of the second	Sitter Ar	permit in the last of	monet stilled	Street, Over	100
	Current Application Number +	535=10108#	i	Curre	er. Status	Net Schriftlatt
		Course and the second s	the second s			1

• After submitting, click on My Reports, You will be navigated to the My reports screen.

- Click on the report name which you wish to download.
- A pop will appear as shown below. You may download the report.

No Heputs *								
É.	1	1 0	Г	9				
Report Marrie	Created Date-4	Generation	BAD.	11 TR	altan Datpet I	YON REPORT Access	Sees films .	
Approximation a Roops of Part	0= 650%	4009	ALLE-	10.9	100	ATTACANT	The second of the second second second	4
Approximation Description	IT A VEL	lease 1		100	1 100	1000	State State and Arris Silver State	g
Approxime Report Test	true situati	limits	wine:	-		No.	Party and the Capity Server Street Street	1.8
Approxim Record Ver	100. 10000	Accessor	LOCOC:	File Dou	woload	- 8	Res. Indexes Aller, west 95745. Steve	1
 Report Param 	nters			Wealt youth computer?	e to open the file or a	www.it.go.foct.	10	
Report Flame a	Jepasner-Gener	Statu	[\$vis			Invited Cencel	Tank to Landie 872	
Output Type	n.c	Ourse	142.34	12	ident Terres	157 018 mm 26 9	H Furter Erst	
Locas	eu	Report Acceu	ACR	-10 ⁻⁷ 10	End Take	2 cti un tel	M Vee Masa Salacitata	
Error/Personal				1	OunySting	[]!/pel + Tig = mitto	te GH ITspes - Approval GH ITspes -	
					Bookman	ACCESSION ACCESSION Frank - "Dyper - "New Holds" OF		
Geochypticn							THE TRANSPORT OF THE TRANSPORT OF THE TRANSPORT	