User Manual for QUALITY EDUCATION MANDATE (Only for 2018-19 AICTE Approved Institutions)



ALL INDIA COUNCIL FOR TECHNICAL EDUCATION,
NEW DELHI- 110070



CONTENTS

cons for Buttons	2
QE Mandate Screen	3
nstitute Details	4
Teachers Training Details	6
Revision Curriculum	7
nnovation Drive	8
ndustry Readiness tab	9
Summer Internship Details	10
Start Up Center Details	11
Grievance/Query	13

IMPORTANT NOTE

Institutions who filled "Quality Education Mandate(QEM)" Application last year(in Approval Process 2018-19), such Institution's "Quality Education Mandate" screen will be shown with pre-filled data(i.e, with last year made entries). Such institutions should update the data in all the tabs (if necessary/required) before pressing Validate button.

IMPORTANT INSTRUCTION



ICONS FOR BUTTONS

Please refer following table in case of any confusion with buttons.

S. No.	Icon	Meaning
1	ఫ	Save Record
2	+	New Record
3		Delete Record
4	ď	Search Record
5	0	Collapse
6	0	Expand
7	P 0	Notification by AICTE
8	•	Navigation to next record in list
9	•	Navigation to previous record in list
10	•	Navigation to next set of records in list
11	•	Navigation to first set of records in list
12	(A)	Navigate to last record
13	(4)	Navigate to first record

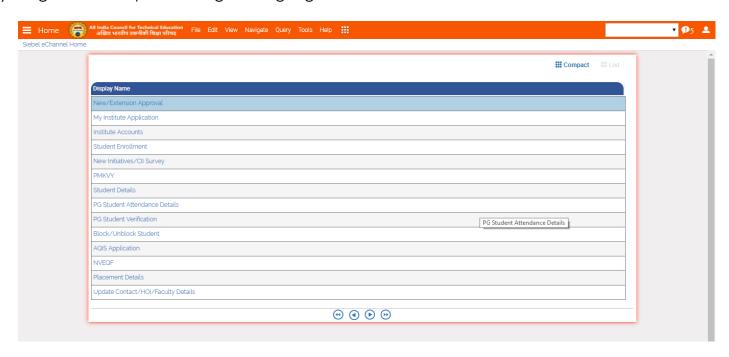
² | Page

e-Governance AICTE

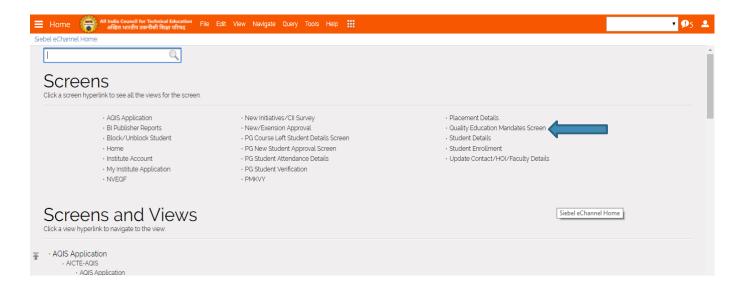


QE MANDATE SCREEN

1) Login to AICTE portal using existing login Credentials.



2) Compact view or list view will be visible, press ctrl+shift+A from keyboard. Click on **Quality Education Mandate Screen.**



3 | Page

e-Governance AICTE



INSTITUTE DETAILS

The questions are related to following four point:

- I) ACCREDITATION
- II) INDUCTION PROGRAMME FOR FRESHER
- III) START UP CENTRE
- IV) INSDUSTRY READINESS

I) ACCREDITATION

- a. Number of Approved Course(s) for Last Year Enter total number of approved courses.
- b. Number of Course(s) eligible for applying for Accreditation This field should have value less than or equal to value entered in field "(a)".
- c. **Number of Approved Course(s) actually Accredited by NBA -** This field should have value less than or equal to value entered in field "(a)".
- d. **Percentage approved accredited by NBA –** This is an auto populated field.
- e. Number of Approved Course(s) eligible to Apply for Accreditation, but not Applied
 This field should have value less than or equal to value entered in field "(a)"...
- f. Reason for not Applying Approved Course(s) for Accreditation Enter the reason for not applying for accreditation.
- g. Number of Approved Course(s) Applied for Accreditation but Rejected at Pre-Qualification level -This field should have value less than or equal to value entered in field "(a)".
- h. **Reason for Rejection from Accreditation and Steps taken for Rectification –** Enter the reason reason for rejection and steps taken for rectification.
- Month & Year by which at least 75 Percent of Approved Courses would be Accredited – These fields should be populated with month and year by which 75% of approved courses would be accredited.

This field is not mandatory for Institutions having Percentage approved accredited by NBA greater than 75.



Note: In case, If NBA accreditation is not applicable for the course(s) under any of the programme(s), such institutions need to enter the specific reason against point "f".

II) INDUCTION PROGRAMME FOR FRESHER

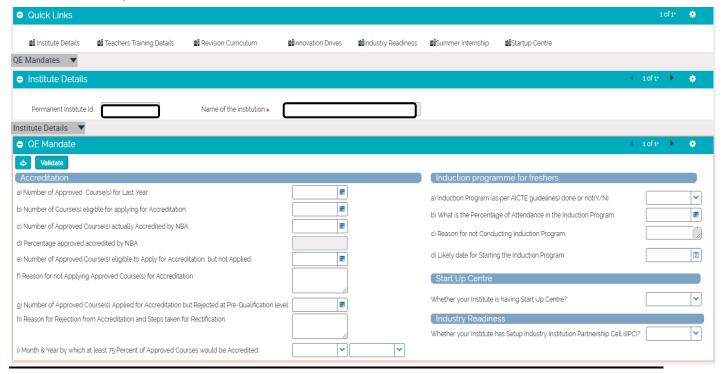
- a) Induction Program (as per AICTE guidelines) done or not(Y/N): Kindly choose the answer as Y/N accordingly.
- b) What is the Percentage of Attendance in the Induction Program: Kindly enter the percentage.
- c) Reason for not Conducting Induction Program: If the answer is N against field "a", then only this field will become active and accordingly institute should enter the reason.
- d) Likely date for Starting the Induction Program: Select the date accordingly.

III) START UP CENTRE

Answer accordingly.

IV) <u>INSDUSTRY READINESS</u>

Answer accordingly.



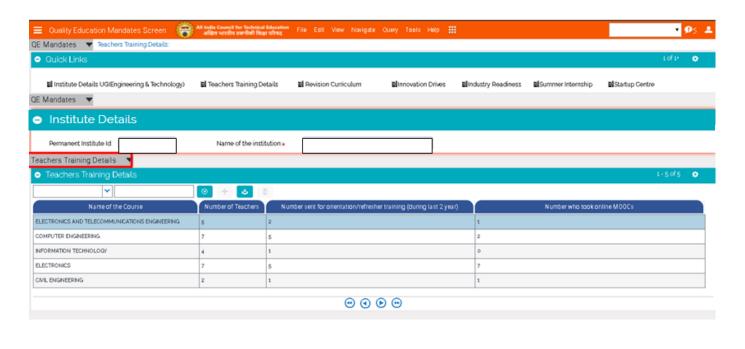


TEACHERS TRAINING DETAILS

This tab will contain already created course records.

- a) Number of Teachers Enter the total number of Teachers against each course.
- b) Number sent for orientation/refresher training (during last 2 years) Enter total number of teachers sent for training.
- c) Number who took online MOOCs(through SWAYAM, NPTEL, etc) Enter total number of teachers who took online MOOCs.

NOTE: INSTITUTE SHOULD INCLUDE BASIC SCIENCE/HUMANITIES FACULTY MEMBER APPROPRIATELY WITH ANY OF THE COURSE(S)





REVISION CURRICULUM

- a) Branch of Program This field should be filled with Approved Courses
- **b)** Whether revision of Course done? This field should be filled with Y/N value from the dropdown, whether revision of course was done or not.
- c) If Yes, in which year last revision done. This field should be filled with year in which last revision was done.






INNOVATION DRIVE

Click on add button (+)

- **a) Innovation Drive –** This field should be entered with Innovation Drives undertaken / participated in.
- **b)** Number of Students Participated This field should be entered with number of students participated in the specified innovation drives.
- c) Details of Prizes Won, If any This field should be entered with details of the prizes won in the specified innovation drives.

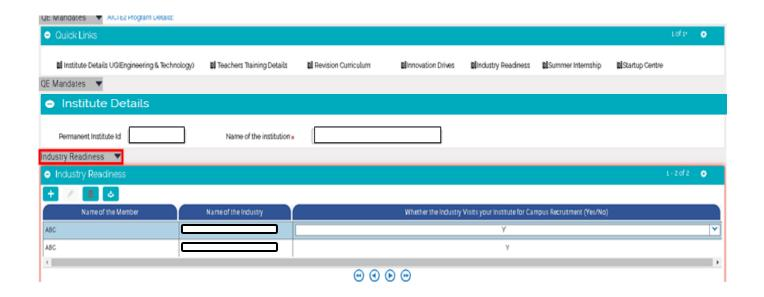




INDUSTRY READINESS TAB

Click on add button (+)

- a) Name of the Member This field should be filled with the name of the member.
- **b)** Name of the Industry This field should be filled with the name of the industry.
- c) Whether the Industry visits your institute for Campus Recruitment (Yes/No) Select Y or N from dropdown.



9 | Page

e-Governance AICTE



SUMMER INTERNSHIP DETAILS

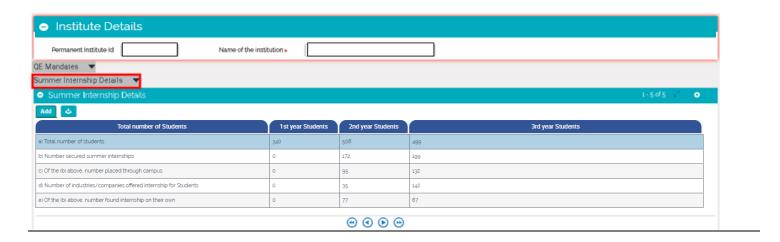
Click on ADD button (+)

Against questions a),b),c),d) and e)

- 1) 1st year Students Please enter number of students admitted.
- 2) 2nd year Students Please enter number of students
- 3) 3rd year Students Please enter number of students

Note - 1) If there are no records to be filled in b, c, d, e, then kindly enter zero.

2) FOR THE PROGRAMMES LESS THAN 4 YEARS DURATION, UNDER SUCH CASE, INSTITUTIONS HAVE TO ENTER "0" UNDER THAT STUDENT YEAR COLOUMN WHICH IS NOT APPLICABLE FOR THEM.

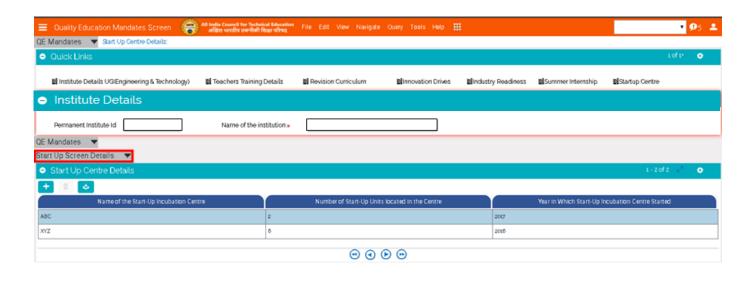




START UP CENTER DETAILS

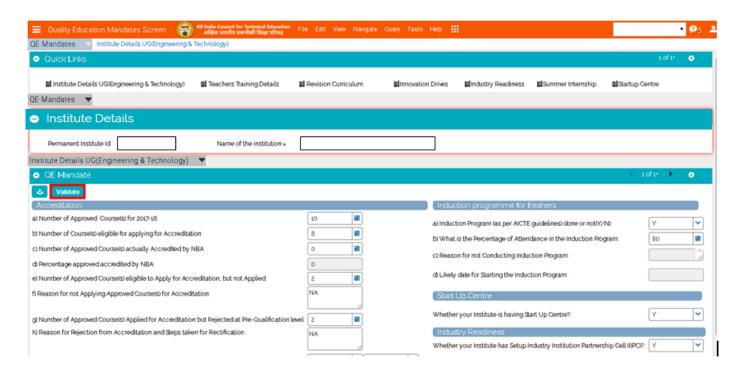
Click on ADD button (+)

- a) Name of the Start-Up Incubation Center This field should be filled with name of the Start-Up Incubation Center.
- **b)** Number of the Start-Up Units located in the Center This field should be filled with the Number of the startup units located in the center.
- c) Year in Which Start-Up Incubation Center Started This field should be filled with the year in which the startup incubation center was started.





4) After filling all the QE Mandate details hit <u>Validate</u> button as shown below if there would be any data discrepancy then error message will pop up otherwise on successful validation screen will go read-only.





GRIEVANCE/QUERY

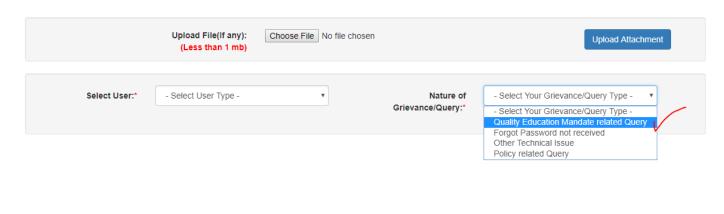
Institutions are requested to register their grievance at the following url:

 $\underline{www.facilities.aicte\text{-}india.org/approvalprocess/apformEmail.php}$



All India Council for Technical Education

Application Form for Grievance/Query related to AICTE Approval Process 2019-20.



<u>NOTE:</u> Quality Education Mandate is not a part of approval process 2019-20 application. However, institutions are requested to provide the information **before** applying for approval process 19-20.

e-Governance AICTE